

EOL

European office furniture manufacturer

For more than 35 years, EOL has been designing and manufacturing office furniture dedicated to creating workspaces that promote employee well-being.

Inspired by the elegance of French design, our furniture is functional, creative and sustainable.



EOL'S EXPERTISE SPANS THREE KEY AREAS

Design and manufacturing

Whether it's wood, metal or textiles, our teams are experts in their craft

Consulting services

Our architects and designers will work with you to create the workspace you have in mind

Logistics and delivery

Our logistics network provides an end-to-end service by stocking, delivering and installing your furniture



250+
employees



2 SITES manufacturing our furniture in France



countries where we can ship from stock (FR, BENELUX, UK, IRL & CH)



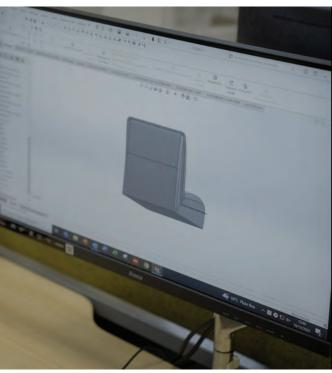
20,000 m²
of warehouse space
to stock
finished products

Top quality furniture designed and made in France

Our office furniture ranges are draw on our expertise as a French manufacturer.

They are imagined by our design studio, developed by our research department and produced in our two French factories in Normandy and Burgundy.



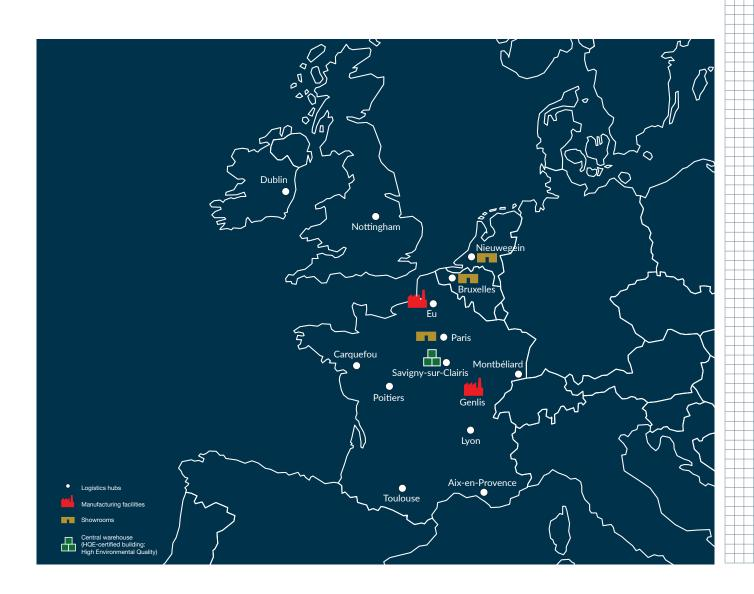


INSPIRED BY
THE AESTHETICS OF FRENCH
DESIGN, WE IMAGINE,
DEVELOP AND
MANUFACTURE FURNITURE
THAT IS FUNCTIONAL,
CREATIVE
AND SUSTAINABLE.



Delivery, assembly and installation of office furniture

Thanks to state-of-the-art logistics with a central warehouse and 12 regional hubs across Europe, EOL offers fast delivery and installation times.



- 2 manufacturing facilities (Normandy and Burgundy)
- 1 head office (Paris)
- 3 showrooms (Paris, Brussels and Nieuwegein)
- 12 logistics hubs (France, Europe and the UK)

Certifications, labels and standards

To guarantee the quality and sustainability of our products, our main ranges are certified under various standards, including the French *NF Environnement and Office Excellence* certifications, and the European EN 1335 and EN 527 standards. Our Normandy factory is ISO 14001 certified.























Our environmental commitment

At EOL, we are aware of the impact of our activities on the environment and have been committed to sustainable development for several years. We have adopted the technique of product lifecycle analysis, which allows us to assess the environmental impact of a product throughout its life, from design to end-of-life management.

The four pillars of our commitment:

- French production and local purchasing
- Using materials and components with a high level of recycled content
- Rationalising production and optimising transport flows
- Eco-friendly and eco-designed products



Average percentage of recycled materials in EOL products

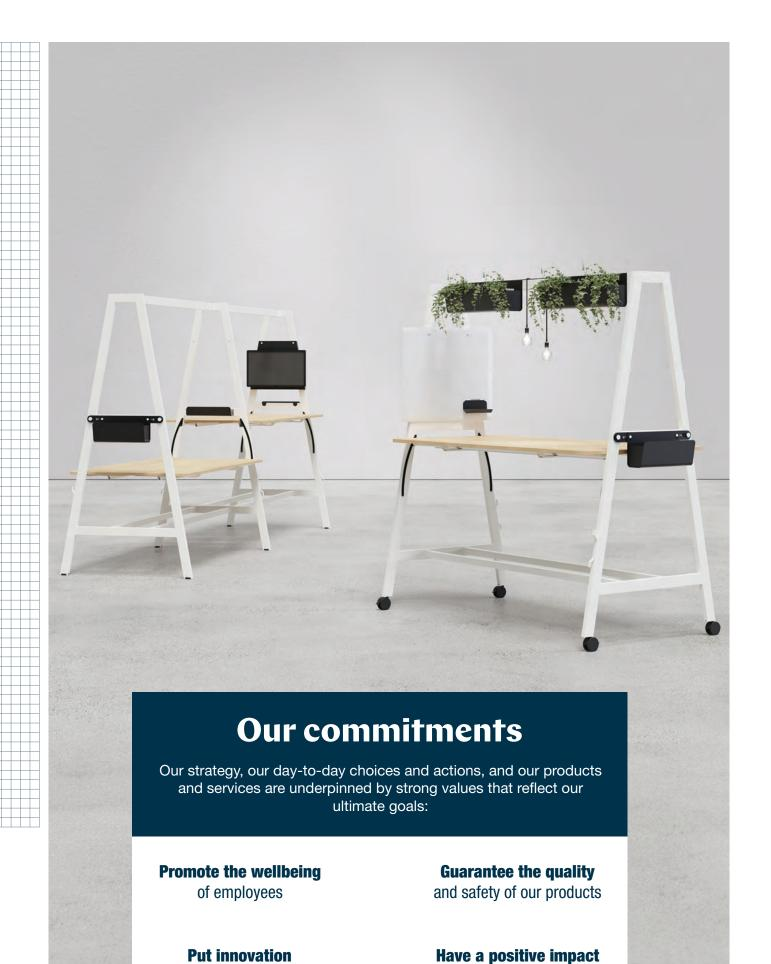


REUSE, RECYCLING & REPURPOSING

Through our RE-SOURCE initiative, we are seeking ways to integrate the principles of reuse, repurposing and recycling into our ranges.

Examples include turning production offcuts into wood panels for sofa structures, using recycled mattress foam in office partitions, and making worktops out of recycled plastics.

We also offer our customers the opportunity to reconfigure and repurpose existing office furniture, and we recover and transform used products to give them a second life.



on the world around us

at the heart of all we do

Our approach



A SOLUTION FOR EVERY OFFICE ACTIVITY

All our products are designed and developed with users in mind



Our servicesGlobal solutions for unique projects

More than ever before, companies are recognising that good workplace design equates to more effective management and better performance. EOL has been advising on office fit-outs and refurbishments for over 30 years, so is ideally placed to help you make your project a reality.



WE LISTEN TO YOUR REQUIREMENTS

Definition of project scope

Determination of your needs and constraints



WE ANALYSE POSSIBLE SOLUTIONS

Identification of solutions that match your needs and budget



WE MANUFACTURE AT OUR PLANTS IN FRANCE

Expert processing of wood, metal and textiles (2 sites, in Burgundy and Normandy)

Manufacturing of standard furniture or custom pieces



WE STOCK ITEMS FOR FAST SHIPPING

Ship-from-stock availability for our most popular products and finishes

Real-time product availability tracking (EOL.net)





WE SEEK INSPIRATION IN CURRENT TRENDS

Observation and analysis of current design trends, societal changes and new technologies

Consideration of your corporate image, style preferences, and work environment



WE CREATE PLANS AND LAYOUTS

Zoning and planning, incorporating circulation routes and areas for different activities

Creation of 2D and 3D plans to help you visualise our ideas and make informed choices



WE DELIVER & INSTALL

ACCORDING TO YOUR NEEDS

Full range of furniture removal, delivery and installation services

12 regional logistics hubs, and teams of professional installers



WE GUARANTEE QUALITY

AND OFFER ONGOING SUPPORT

Warranties and certificates for added peace of mind

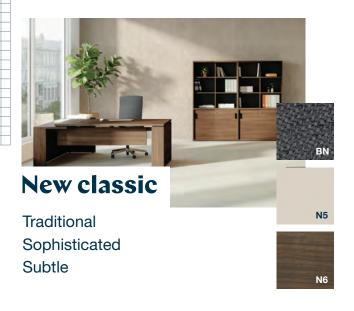
Ongoing after-sales support for furniture and equipment following installation

2025–2026 trends Our style recommendations

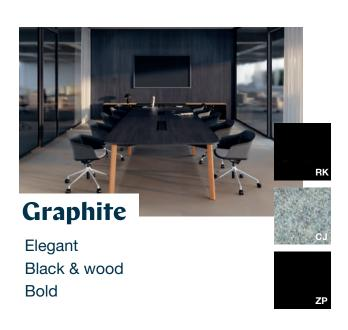
Our design studio has come up with 7 on-trend colour schemes to help you create a unique, stylish workspace. Each scheme incorporates materials and finishes from our general shade card.















OUR DECORATIVE STYLES BRING UNITY TO YOUR FURNISHINGS ACROSS PRODUCT RANGES.

OUR DECORATIVE STYLES ALLOW FOR A COORDINATED LOOK ACROSS ALL OUR PRODUCT RANGES

Delivery options tailored to your requirements

Every office fit-out or refurbishment is different, so we offer multiple solutions and delivery options.

Delivery times are dependent on the selected products and finishes.

PRODUCTS AVAILABLE FROM STOCK

Many of our products and finishes are available from stock

DELIVERY TIME FROM: 10 DAYS

PRODUCTS AVAILABLE ON REQUEST

Other products and finishes are available on request

DELIVERY TIME: 4-6 WEEKS

CUSTOM ORDERS

We can also customise furniture (shades, dimensions, etc.) to suit specific requirements

DELIVERY TIME: 6-8 WEEKS

A GUIDE TO OUR PICTOGRAMS



Made in France



Self-assembly office chair



Number of chairs that can be stacked



Made in Europe



Part-assembled office chair (seat and backrest are pre-assembled ready for mounting onto the gas-lift base and castors; armrests are ordered and supplied separately)



Number of chairs that can be stacked on a trolley

A printed catalogue linked to online resources for greater convenience

Seek inspiration in our catalogue, and simply scan the QR codes to find out more about particular products.

Our online resources include image files, product data sheets, shade cards, and more.















Additional fabric finishes (in Cat. A, B, C or D) available on request - see shade card on p. 290



See Cable Management pages for details



Antibacterial surface. Guaranteed on all melamine worktops



Percentage of recycled materials



Furniture suitable for wheelchair users (DDA: Disability Discrimination Act-compliant)

Table of contents

Lounge & Reception areas	18
Modular seats	22
Lounge seats	28
Low tables	46
Reception counters	50
Bench units	62
Workspaces	64
Executive desks	66
Shared desks & Partitioning	84
Fixed-height desks	86
Sit-stand desks	110
Desktop & free-standing screens	120
Storage	128
Standard and tower pedestals	130
Easy-reach storage units	140
Cupboards	142
Lockers	146
Filing cabinets	155
Shelving	156
Industrial lockers	158
Meeting	160
Meeting	100
Meeting tables	164
Mobile multimedia wall	
Acoustic pods	
Multi-purpose tables	
Restaurant tables	216

Seats	222
Office chairs	224
Operator chairs	226
Ergonomic chairs	228
Executive chairs	236
Technical chairs	239
Chairs & stools	240
Visitor chairs	242
Multi-purpose chairs	248
Eating-areas chairs	258
Accessories & Electrical solutions	268
Lighting	272
Decorative plants	274
Recycling bins	278
Coat stands	280
Mobile clothes rail	281
Meeting accessories	281
Desks accessories	282
Multimedia stands	283
Flatscreen monitor arms	284
Power management	286
Shado oard	290
Shade card	290





Lounge & reception areas







Zelie

Page 22 >

Anouk NEW

Page 28 >

Margot

Page 34 >

.....







Côme NEW

Page 40 >

Galway

Page 41 >

.....

Page 42 >

Bip

.....





Low tables

.....

Page 46 >

Page 48 >

Suzy NEW

.....





Greta

Page 50 >

.....

Guest

Page 56 >

.....







Evasion

Page 62 >

.....

Rosalie

Page 63 >

.....

Sosi

Page 63 >

.....



MIX-AND-MATCH SHAPES AND COLOURS

The geometric lines of the ZELIE range will put a contemporary stamp on any workspace.









The ZELIE seats come in multiple shapes (corner, square, rectangle), with or without wheels, so there are plenty of ways of creating a workspace that's both comfortable and unique.





Mix and match

Seats for 1, 2 or 3 people, with or without a backrest

Writing shelf

Easy to move around as required

Connectivity solutions

Optional power sockets and USB ports are available for the link modules

[O] Zooms



Link module



Built-in connectivity



Metal table top



[○] Zooms



Mobile seatWith 2 rear wheels

Linking systemRetractable







Meet

The writing shelf provides a handy work surface and is easy to move around



Brainstorm

The mobile versions are perfect for impromptu brainstorming sessions

Overview

Seats without backrests

Link modules

With or without power sockets/ports

Fabric

Seat and backrest

Shade card



Cat. A Bondaï



Cat. B Step Step melange



Cat. C Secret



Cat. D Fenice Cyber

Fenice Cyber

Metal

Legs, tables



SO



SG



ZO Textured

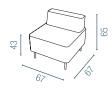


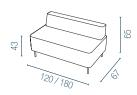
sc

Seats with backrests

Static

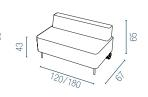








Mobile



Foot stools

Low tables

Writing shelves

Static or mobile















PRICE P. 06

Details and availability

VIEW ALL RESOURCES ONLINE



Receptions

Mix shapes to create a fun layout

Waiting areas

Add corner modules with built-in sockets so visitors can stay connected while they wait



THE PERFECT BLEND OF COMFORT AND MOBILITY

Inspired by the comfort of club chairs, our ANOUK chairs and sofas have a soft, enveloping design. The seats have a steel base, and optional armrests and partitions can be added as required. The clever design makes this a versatile choice for reception areas, quiet zones, dining areas and informal meeting spaces.











To cater for agile workspaces, mobile versions with castors are also available. More than just a seating solution, our ANOUK chairs and sofas shape and structure workspaces with style and elegance.





Comfortable

A soft, generous seat with thick armrests for added comfort Two seat heights available, to suit different uses

Agile

The mobile versions with castors are easy to move around

Sustainable

Armrest core made from recycled cotton from a French ecoresponsible supply chain PEFC wood from sustainably managed forests (seat undersides)

$[\bigcirc]$ Zooms



Piping trim



Curved lines



Upholstered armrests (option)









Castors at the front



Partition with headrest



Configuration ☐ ideas



Relax

Comfy, enveloping chairs and sofas for reception areas, lounges and informal meeting spaces



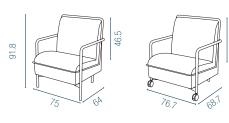
Eat

Combine the sofas and chairs to create pleasant dining areas, with optional partitions for privacy

Overview

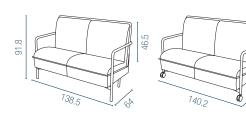
Lounge version - seat height 45.3 cm

1-person armchair



2 fixed legs + 2 castors

2-person sofa



4 legs 2 fixed legs + 2 castors

Restaurant version - seat height 51.7 cm

1-person armchair

4 legs



4 legs

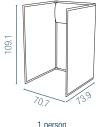
2-person sofa



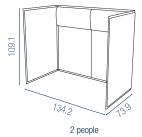
4 legs

Options

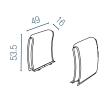
Partitions



1 person



Upholstered armrests



Set of 2

Partitions cannot be fitted on chairs/sofas with armrests, and vice versa.



Focus

With the optional partitions, ANOUK creates a quiet corner for focused work



Brainstorm

The mobile versions are perfect for agile, creative spaces

Shade card

Fabric

Seat and backrest





Cat. B



Cat. C Secret



Cat. D Fenice Cyber

Metal

Structure



Z3



ZO



SC



SU



ΖP

PRICE P. 07

Details and availability

VIEW ALL RESOURCES ONLINE





FRENCH-STYLE CHIC

The refined MARGOT range is perfect for any reception area. The distinctive shapes, soft, plush seats and elegantly styled legs work together to create an aesthetically pleasing look.











The range is stylish and functional at the same time. MARGOT seats are available with built-in power sockets and USB ports, making them ideal for casual working areas as well as for lounges and receptions.





Elegant finishes

Piping highlights the outline of the furniture

Connectivity solutions

The chairs and worktops are available with built-in power sockets and USB-A ports

Multi-purpose

Thanks to the range of options (high back versions, partition screens), these seats suit a variety of settings, including quiet work zones, reception areas and lounges, and informal meeting spaces

$[\bigcirc]$ Zooms



Piping trim



Legs Metal



Legs Wood





Curved & enveloping lines



Connection pointsOn the left and right side



Rotatable writing shelf Melamine worktop







Relax

The low-back versions are ideal for cosy corners in executive offices, relaxation areas and receptions



Welcome

Play with heights to mark out open spaces or passageways

Overview

Armchairs & sofas

Low back

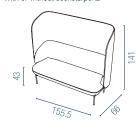
With or without sockets/ports





High back

With or without sockets/ports





Cat. C Secret

Chili

Cat. B

Step Step melange

Shade card

Seat and backrest

Fabric



Metal Legs, tables

SO

ZO

Textured

Cat. D Fenice Cyber

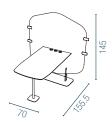
Partition screens with table

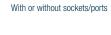
Meridienne sofa

Low tables

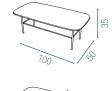
With sockets/ports













_ 1	 loc

Accessories

Whiteboard

Fabric headrest or cushion









Connectivity kit













Metal/Wood Seat legs



ZOMS

SG

SC



SUMS



ZPMS



A 1-seater armchair with a high backrest for work or relaxation



Meeting


Create a meeting space for 2 or 4 people within an open-plan office

PRICE P. 09

Details and availability

VIEW ALL RESOURCES ONLINE





Soft, rounded lines

for comfort that embraces you

A design combining durability and comfort

Sturdy wooden frame and injection moulded foam (density 40 kg/m³)

Mix and match models

CÔME is available as a 1-seater armchair or 2-seater sofa

Shade card (range specific)

BONDAI fabric Cat. A



KE



K2 Navy blue



Cloudy grey



KA Stormy grey

Faux leather Cat. B





BV Black Grey

PRICE P. 12

Details and availability

VIEW ALL RESOURCES ONLINE







Galway



A timeless classic

with clean lines

Firm seat

Fire-resistant version available

Foam padding & MIRAGE fabric

Shade card (range specific)

INCA faux leather Cat. A



MIRAGE fire-resistant fabric Cat. B













COCOON-LIKE SEATS FOR ULTIMATE COMFORT

The BIP range combines contemporary styling with soft, curved lines to create a cocoon-like seat. BIP easy chairs come with a choice of legs, including fixed and rotating models. They're a great choice for lounges, reception areas and meeting rooms.











Different seat types Sofa or individual armchair

Chairs to suit different areas Receptions, lounges,

meeting rooms

Curved lines and generous shapes For optimum comfort






Wooden legs With chrome-plated metal parts



Castors Soft or hard floor



Rounded armrests With contrast stitching



Shade card (range specific)

EVO fabric Cat. A



TS Black

TH Mouse grey

VALENCIA faux leather Cat. C

F2 Grey



F3 Black



F4 Navy blue



Corn yellow



F6 Olive green



F7 Terracotta



F8

Garnet



F9 Beige

STEP fabric Cat. B



A1 Bamboo



A2 Beige



A3 Navy blue



A4 Petroleum blue



A5 Mustard



A6 Black



Α9 English green



E5 Light grey



Brick red

Overview

4 wooden legs

Spider leg base

Central stem circular base







Central stem cruciform base

5-point star base with castors

Cushion pad







Sled base (1-person armchair)

Sled base (2-person sofa)





SYNERGY fabric Cat. C



Q1 Mottled light beige



Q2 Mottled brown



Mottled smoke grey



Q4 Mottled graphite grey



Mottled coral



Q7 Mottled salmon



G1 Mottled dark blue



G3 Dark celadon



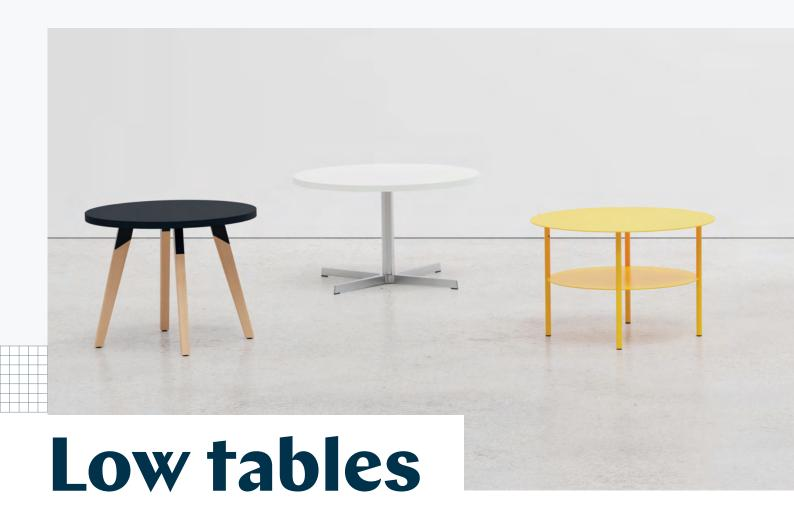
G4 Aqua



White contrasting topstitching on black coverings (TS, A6, F3). Black contrasting topstitching on all other colour coverings.









LOW TABLES IN ALL SHAPES AND SIZES

With so many options to choose from, you're sure to find a low table to suit your requirements – classic, minimalist or contemporary; wood or metal; tables for working, tables for coffee breaks... which will you pick?

















H. 45 x W. 60 x D. 60 cm

.....



H.48 Ø60 cm

.....



H. 45 Ø 75 cm

......

PRICE P. 14
Details and availability
VIEW ALL RESOURCES
ONLINE





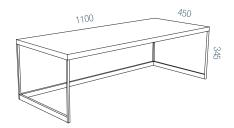
PRACTICAL AND MODERN

SUZY complements all types of furnishings styles thanks to its many colour combinations, which blend in perfectly with modern working environments. Modular and practical, it is equally suited to reception areas and informal work areas. The tables can be nested to optimise space and re-arranged at will, and take up very little space when stored.

Overview

Rectangular table top

H. 34.5 cm



Square table top

H. 30 cm

















Use in nesting mode

Two heights are available, so the tables can be nested

Modern design

The slim frames, straight tops and two-tone finishes bring a modern touch to the workplace

Multi-purpose

A versatile solution for reception areas, executive offices, lounges and informal

Shade card

Wood/Metal

Top/frame





MGZO







N5ZC





R6SC

R6Z9





R8Z8 N6SU





R3ZP

N8ST



RKZP

$[\bigcirc]$ Zooms



Straight lines

Slim frame

PRICE P. 14

Details and availability

VIEW ALL RESOURCES ONLINE





ELEGANT, PRACTICAL RECEPTION COUNTERS

The GRETA range includes a wide variety of modules and matching storage units and is suitable for all kinds of reception areas. The front and side panels are available in several tasteful finishes.















The counter tops and storage units have scalloped edges to allow for discreet cable management.





Decorative panels

White melamine base with decorative panels in matching finish to the counter top (side panels included; front panels optional)

DDA module

Compliant with the Disability Discrimination Act

Matching storage units

Top pre-drilled for optional cable port Lockable sliding door Option: suspension file drawer

$[\bigcirc]$ Zooms



User-friendly

Worktop with scalloped edge for monitors up to 21 inches



Decorative front panel

With bag rest



Discreet cable management

Scalloped edge in the lower part of the storage units



$[\bigcirc]$ Options



LED backlighting

Optional white/colour LED kit to install behind the front panel



Drawer

For suspension files (optional)







Create a 2-sided reception counter

With a corner module and front panels with bag rests

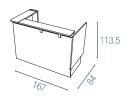
Overview

High modules

Corner module

Seated position

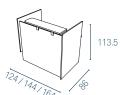
Worktop height: 73.5 cm



Straight modules

Seated position

Worktop height: 73.5 cm



Standing position Worktop height: 95 cm

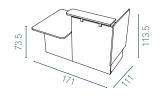


DDA* modules

Storage units

Seated/standing position

Seated position









Options

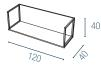
Drawer

Shelf: free-standing or wall-mounted

Decorative front panel









PRICE P. 15

VIEW ALL RESOURCES ONLINE



Cater for all visitors

Place a DDA module at either end of the counter to accommodate both standing and seated visitors

Keep it private

Configure your reception area as a closed counter to maintain confidentiality while showing off a tidy space

Shade card

Melamine

Counter base (thk 25 mm) Shell of storage units (thk 19 mm)



Front and side panels (thk 19 mm)



MG



R9





N8*





R3

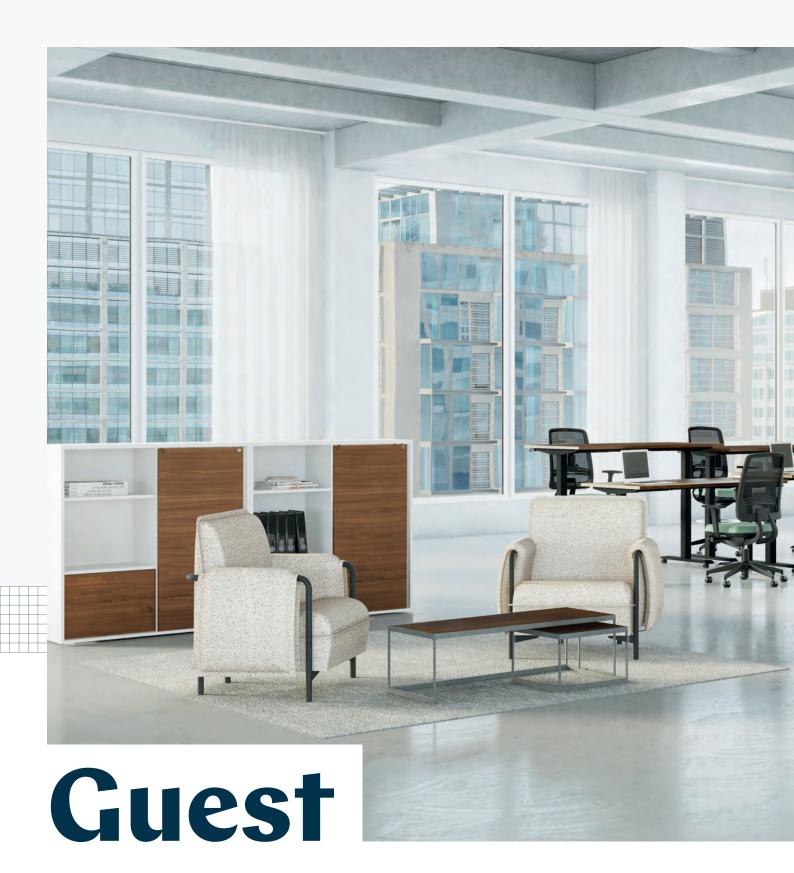


* Plywood edge banding

Details and availability



^{*} Compliant with the Disability Discrimination Act



A RECEPTION AREA THAT'S TRULY YOU

GUEST is an ultra-customisable range of reception counters.
















Thanks to the different modules and large choice of finishes and effects, with GUEST you can create a unique reception area.





Decorative

Structural base in white melamine, with optional decorative accessories

Multiple layout options to suit different uses

4 modules that can be combined in different ways


Optimised for user comfort

Intermediate legs positioned to maximise leg room

[O] Cladding




Wood-effect or plain melamine



Perforated metal - diagonal pattern



Decorative accessories



Plain metal counter-top shelf



Perforated metal – leaf pattern



Perforated metal - dot pattern



Counter-top shelf with lettering + optional white/coloured LED backlighting



Cable management



Cable ports as standard (except on DDA modules)



With or without scalloped edge For monitors up to 22 inches



Metal cable troughFor cable routing (optional)



[☐ ☐ ☐ Configuration ☐ ☐ ☐ ideas



Closed counter

Put 2 corner modules (right & left) either side of a high module for extra privacy and a tidy appearance at all times



Open-ended counter

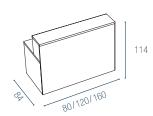
Place a DDA module at the end of the counter or between 2 high modules so guests can sit or stand

Overview

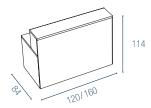
Modules

High modules

Standard worktops with 2 square cable ports

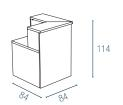


Worktops with a scalloped edge + pre-drilled holes for optional cable ports

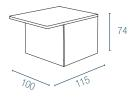


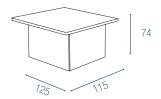
Corner modules

90° right or left



DDA modules







Extra-large counter

Combine several modules to create one long counter

Shade card

Melamine

Worktops (thk 30 mm)



MG





Melamine

Claddings (thk 19mm)









R6











^{*} Plywood edge banding

Metal

Cladding











PRICE P. 18
Details and availability

VIEW ALL RESOURCES ONLINE



Evasion





Contemporary design

with a beech plywood structure

Seats and magazine shelf can be positioned according to preference **Brushed aluminium** base

Seats set forward in relation to rear legs

Prevents scuffing of the wall

Shade card

Beech plywood

Seats





















Rosalie



Practical seats

Generous, comfortable seats that are easy to clean

Made in France





Seats and magazine shelf can be positioned according to preference

Seats set forward in relation to rear legs

Prevents scuffing of the wall

Shade card

Polypropylene

Seats









PJ Yellow

PR Black

Metal

Crossbeam





SB Aluminium

SG Black

PRICE P. 21

Details and availability

VIEW ALL RESOURCES ONLINE



Sosi



Easy-clean, hard-wearing shell

Metal seat & backrest



Seats and magazine shelf can be positioned according to preference

Fixings for securing to the floor available on request

Contact us for details

Shade card

Metal

Crossbeam





SB Aluminium

SG Black

PRICE P. 21

Details and availability

VIEW ALL RESOURCES ONLINE









Executive desks





Rio

Page 68 >

.....

Kara NEW

.....

Page 70 >



Robin NEW

Page 76 >


.....



Karl

Page 80 >

.....



TIMELESS DESIGN

With its simple, modern design, RIO can be used to create managerial workstations in both open and closed offices. In its return cabinet version, it offers secure, easy-access storage.



Structural return unit

Easy access thanks to slightly recessed cabinet



Secure storage

Secure sliding door (right or left)



Discreet cable management

Casing to be clipped onto the leg to route the cables

















Elegant workspaces

Light, airy feel thanks to the raised worktop

Timeless design

Bridge legs with rectangular cross-section (optional) (60 x 30 mm)

Customisable

Modesty panel


Cable management options

Openings for cable ports or a top-access module

Shade card

Melamine

Worktops (thk 25 mm)





R9





N8



R1





N6

R5



RK

Overview

Individual desks



Returns



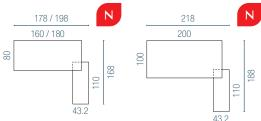
Meeting tables

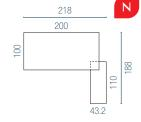


Coordinating shared desks are available in the CONECT range, p. 90

Desks with a structural return unit

(Available in right- or left-hand return version)







Metal

Legs









More choices available

PRICE P.24

Details and availability

VIEW ALL RESOURCES ONLINE





OPTIMISE YOUR WORK AREA WITH ELEGANCE

KARA stands out for its timeless lines. The different layouts offer storage, a large work surface and optimised cable management.













Coordinated storage units complete the arrangement for a seamless look. KARA, a complete range that brings character to your executive spaces.





Sophisticated & timeless

Straight lines and a thick worktop give character to executive areas


A full and varied range

Multiple configurations complemented by coordinated storage units

Discreet, optimised cable management

Cable ports and/or top-access module

$[\bigcirc]$ Zooms



Spacer between worktop and leg

Black, for a distinctive look in the office



Horizontal cable management

Black metal cable duct W. 120 cm to be fixed under the main worktop and/or the return worktop



Vertical cable management

Removable casing H. 55 cm in black metal to be positioned on the leg





3-drawer pedestal

Selective drawer opening Lock for secure storage Black metal handles



Return worktop

Pre-drilled holes for cable ports Possibility of adding a cable duct and casing (black)



Return unit with storage

Secure sliding door 2 recesses and 3 closed drawers, including 1 for suspension files



Configuration ☐ deas



With a 3-drawer pedestal for secure storage



With a return worktop to make your work surface larger




With a return cabinet for easy-access storage and an optimised work surface

Overview

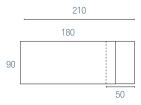
Desks

The 3-drawer pedestal, structural return and storage unit can be positioned to the right or left of the main worktop.

Individual desks



Desks with 3-drawer pedestal



Cable management

Shade card

Table tops and legs (thk 30 mm), pedestals,

returns, storage units

R1

R3

N6

RK

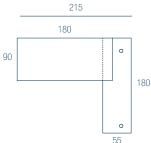
Melamine

and cupboards

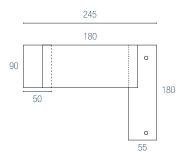


(Including duct and casing)

Desks with return worktop

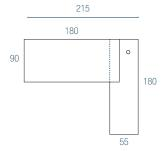


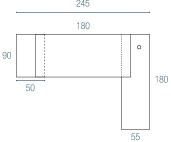
Desks with return worktop and 3-drawer pedestal



Desks with storage unit







Storage space

Cupboards with 2 lockable sliding doors, with or without open storage compartment (1 compartment = 1 Lever arch file height). Black back panel.







PRICE P.26

Details and availability

VIEW ALL RESOURCES ONLINE





For even more storage options, see MELINA p.132



SMOOTH, MODERN LINES

The ROBIN desk range is instantly recognisable thanks to its elegant wooden legs. The modern, Scandi-inspired design adds natural style and warmth to any workspace.













ROBIN offers a wide range of solutions for different uses. Available as a single desk or a large format desk that's perfect for meetings, with or without storage, it's the ideal choice for furnishing your workspaces.



[O] 2 cabinet positions



Offset from the worktop



Aligned with the worktop





Suspension file drawer
Melamine front
Push-release opening mechanism





Elegant, modern lines

Solid beech legs with rounded lines enhanced by a discreet metal plate

Secure storage

Sliding door with lock

Optimised cable management

Cable ports or top-access module Cable grommet in the structural storage unit

43.2

Shade card

Melamine

Worktops (thk 25 mm), shell of storage units (sliding door in matching finish to worktop)



MG



N5



R9



R1

Metal

Plate on legs (Door handle in matching finish)



SO



ZC



SG

Solid wood Legs



MS

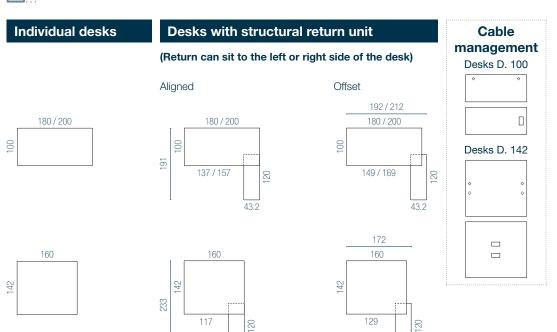
PRICE P. 30

Details and availability

VIEW ALL RESOURCES ONLINE



Overview



43.2



The ROBIN range also includes shared desks p. 100 and meeting tables p. 170 $\,$



SMART, ELEGANT DESKS FOR SOPHISTICATED WORKSPACES

The clean lines, elegant style and fine materials of the KARL range will add a touch of sophistication to any executive office. Its solid oak legs and contrasting worktop create a bold, unique style.











A square meeting table can be added for meetings and team briefings.







Integrated cable management

Cable management integrated into the leg (for worktops with a topaccess module)



Soft-closing top-access module

Cover coordinated with the worktop (except RK top-access module in black)





Metal drawer

With separate compartments and a lock





Elegant spaces

Soft shapes combined with fine materials (solid oak legs and handles)

Matching furniture

Choice of credenza or bookcase, available in 2 widths

Customisable

Storage units

Metal modesty panel and drawer (optional)

Shade card

Desks/tables

Melamine

Worktops (thk 25 mm), top of credenzas



N5



R7



RK

Metal/wood

Structure/legs



ZC/CM



ZG/CM



ZP/CM

Storage units Melamine

Top and shelves (thk 25 mm)



R1

Melamine/Metal

Body/structure, doors and drawers



N5/ZC



R7/ZG



RK/ZP

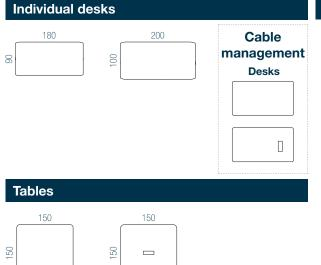
PRICE P.31

Details and availability

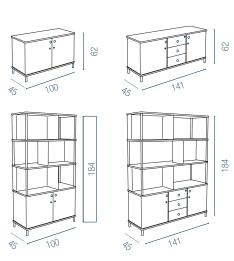
VIEW ALL RESOURCES ONLINE



Overview







Shared desks & partitioning







Arial

Page 86 >

Conect

Page 90 >

4 Line

Page 96 >



Robin NEW

.....

Page 100 >



Forstyl

Page 104 >



Idol

Page 106 >

.....



Lutz 2

Page 110 >

.....



Axel 2

Page 114 >

.....





Twins

Page 120 >

.....

Solange

Page 122 >



Scan the code for our tips on maintaining good posture at work





THE DESK FOR AGILE WORKSPACES

ARIAL desks, with their timeless design and wide choice, are equally suited to work, meeting and training spaces.

















The castor-mounted versions provide even more flexibility, allowing users to quickly re-organise a room for different activities.





$\begin{bmatrix} \bigcirc \end{bmatrix}$ 2 types of leg design



Bridge legs

For individual and shared-structure desks Fixed height: H. 73.5 cm

Height-adjustable: H. 62 to 86 cm



Mobile bridge legs

For individual desk only Fixed height 73.5 cm Black castors with brakes, suitable for all floor types





Magnetic cable housing

Clips onto the leg for vertical cable routing





Minimalist design

Simple lines Square section bridge legs (50x50/45x45 mm)

Versatile

Multiple versions to suit any workspace, meeting room or training (see ARIAL meeting tables, p. 164)

Cable management

Cable ports, scalloped edge, or top-access module

Shade card

Melamine

Worktops (thk 19 mm* or 25 mm







R9



N8 RZ



R5



R3

R1



N6

* The 19 mm worktops are only available in finishes R1 and MG

Metal

Legs













More choices available

PRICE P. 34

Details and availability

VIEW ALL RESOURCES ONLINE

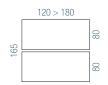


Overview

Individual desks **Shared-structure desks**







19 mm thick worktop only for desks D. 80 x 140/160 cm

Returns 80 / 120 60

Castor-mounted version available







THE PERFECT DESK FOR SHARED WORKSPACES

Bridge legs base with clean lines and a slightly raised worktop for a more ethereal design... CONECT brings lightness to the workplace.















The one-piece structure makes this the perfect desk for shared desks, and the starter/add-on system allows any number of CONECT desks to be joined together as required.





Timeless design

One-piece bridge legs with rectangular section (60 x 30 mm)

Clean lines

Raised worktop to create a light, airy feel

Cable management

Cable ports, scalloped edge, or top-access module

$\begin{bmatrix} \bigcirc \end{bmatrix}$ 2 types of bridge legs



Fixed-height

H. 73.5 cm



Height-adjustable

H. 62 to 86 cm





Clip-on cable casing

Allows cables to be routed down the leg





Configuration ☐ ideas



Work

Maximise the work surface by placing a structural pedestal below the return



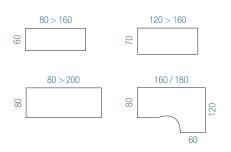
Storage

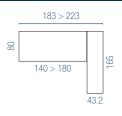
Positioned on the right or left, in a single-access or dual-access version, the easy-reach storage unit provides both storage and a return surface

Overview

Individual desks

Individual desks with storage units

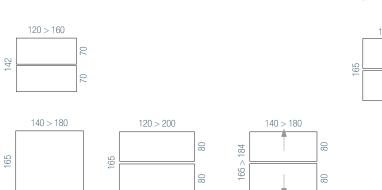


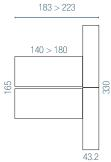


Shared-structure desks

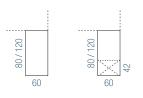
Shared-structure desks with storage units

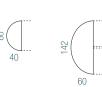






Returns and extensions

















Teamwork

In clusters of 2, 4 or more, CONECT structures workspaces to encourage discussion and concentration



Meetings

Create a large work surface by adding extensions to a shared-structure desk with a single worktop

Shade card

Melamine

Worktops (thk 25 mm)







R9











RZ

R1

R3





Metal

Legs







SG

SA



PRICE P. 36

Details and availability

VIEW ALL RESOURCES ONLINE





CLEVER & STYLISH

4 LINE offers simple, effective furnishing solutions. With tapered triangular legs and a top with rounded corners,



















A removable clip-on cable casing ensures discreet vertical cable management. Two worktops can be joined using a shared leg for a sleek, uncluttered look.



[0] 3 types of leg design



Fixed legs

H. 74 cm



Fixed legs with cable casing

H. 74 cm

Removable casing for routing cables



Height-adjustable legs with cable casing

H. 64 to 86 cm with removable casing







Shade card

Melamine

Worktops (thk 30 mm), pedestal tops



MG





R3

R1



N6

Multiple arrangements

Individual desks or clusters of 2, 3, 4 or more with shared legs, and a choice of worktop shapes

Customisable

Add returns and storage pedestals to increase your work surface and storage space

Optimum cable management

Horizontal (cable ports or topaccess module) and vertical (removable clip-on casing) cable management solutions

Metal

Legs, pedestals



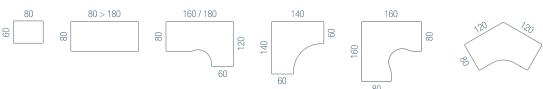


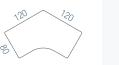




Overview

Individual desks

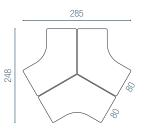






Shared-structure desks

	Starter		Add-on		
	120 > 180		120 > 180		
160		08		8	
16		8		8	248



Cable management Structural cable trough included for W. 160 and 180 cm Structural cable trough included for all widths

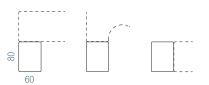
PRICE P. 40

Details and availability

VIEW ALL RESOURCES ONLINE



Returns



Pedestals

Melamine top







Meeting tables



SMOOTH, MODERN LINES

The ROBIN desk range is instantly recognisable thanks to its elegant wooden legs. The modern, Scandi-inspired design adds natural style and warmth to any workspace.













ROBIN offers complete and versatile solutions for managerial, co-working and meeting spaces. The same type of legs are used across the range, for a perfectly coordinated set-up.



$[\bigcirc]$ Zooms



Solid wood legs

Solid beech legs enhanced by a discreet metal plate



Shared leg version

Used to join 2 worktops (starter/add-on, or returns and extensions)





Elegant, modern lines

Solid wood legs with rounded lines to bring softness to workspaces

Versatile

Available in a range of sizes and formats: individual or shared desks, with return or extension

Shared-structure desks

Cable management

Cable ports or top-access module.

Shade card

Melamine

Worktops (thk 25 mm)













Metal







ZC



SG

Wood

Legs



MS

Overview

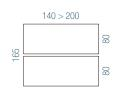
Individual desks



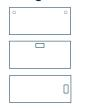








Cable management



Only for worktops D.100 cm

PRICE P. 44

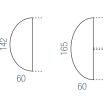
Details and availability

VIEW ALL RESOURCES ONLINE



Returns and extensions







The ROBIN range also includes an executive desks p. 76 and meeting tables p. 170





$[\bigcirc]$ Zooms



Desk H. 73.5 cm

Grey spacers between the worktop and the panel leg for an open, airy effect













Compact return unit

2 lockable sliding doors, 1 alcove, grey metal handles



Shade card

Melamine

Worktops, panel legs and modesty panel (thk 25 mm)



MG



R1



R3



N6



Metal

Structural storage unit



SA

A range of formats

Standalone desks or desks with storage units; straight and curved worktops

Optimised cable management

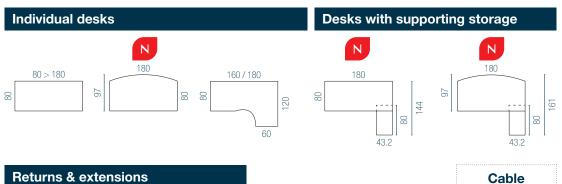
Pre-drilled holes for cable ports (optional) Modesty panel drilled on both sides to allow cable routing

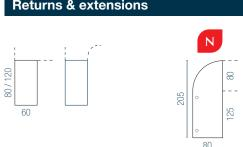
Overview

Simple finishes

a touches of grey

Single-colour desk with







PRICE P. 46 Details and availability **VIEW ALL RESOURCES** ONLINE





VERSATILE FURNISHING SOLUTIONS

Thanks to a choice of legs and worktops, IDOL is perfect for creating varied layouts. Available with I-shaped or L-shaped legs, giving the user plenty of space under the desk. The optional clip-on cable housing adds a decorative touch while also concealing any cables that are routed along the legs.



















Choice of legs

I-shaped or L-shaped to create more space under the worktop

Multiple worktops

Standard worktops plus asymmetrical and symmetrical compact worktops, giving lots of layout possibilities

2 structure models

Structural modesty panel or crossbeam

[O] 3 types of leg design



I-shaped, fixed-height

H. 73.5 cm Optional cable housing available



L-shaped, fixed-height

H. 73.5 cm

Optional cable housing available



I-shaped, height-adjustable

H. 62 to 86 cm

Cable housing included



☐☐☐ Configuration☐☐☐ ideas



Increase your work surface with returns and extensions



Replace the legs with a structural pedestal for extra storage space



Create a cluster of three desks for a practical, welcoming workspace

Overview

Individual desks

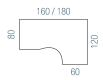


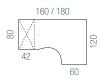


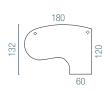












80 / 120

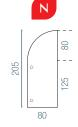


Returns & extensions









$[\bigcirc]$ Zooms





Decorative cable housing

Conceals cables routed along the legs

Modesty panel

Part of the structure on versions with L-shaped legs; optional on versions with I-shaped legs

Shade card

Melamine

Worktops (thk 25 mm)



MG



N5



N8



RZ



R1



R5



R3



Metal

Legs, cable housings



SO



SA



SC

PRICE P. 47

Details and availability

VIEW ALL RESOURCES ONLINE





THE AFFORDABLE SIT-STAND DESK

An individual electric sit-stand desk with an affordable price tag, making it easier than ever to change positions and avoid sitting for long periods.











The desk has a handy control panel with a memory function and a built-in USB-A/C charger. There is also an alarm function so the user can schedule reminders to change position.







Electric drive

Height adjustable from 71.5 to 117.5 cm 3-position memory function Built-in USB charger (A & C) Alarm for scheduling reminders

[O] Options



Discreet castors

With brakes, dia. 40 mm (suitable for all floor types)



Extendable vertical cable channel





Stylish

Rounded base with stabiliser feet

Safe

Built-in anti-collision system

1 motor

2 telescopic shafts, square section


Cable management

Cable ports, scalloped edge or top-access module (option)

Shade card

Melamine

Worktops (thk 19 mm* or 25 mm)





R9



RZ



R1

R5



R3



N6

 * The 19 mm worktops are only available in finishes R1 and MG

Metal

Legs



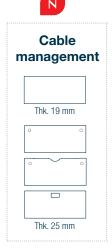




SG



Magnetic cable housing



PRICE LIST P. 50

Details & availability

VIEW ALL RESOURCES ONLINE





THE DESK THAT MAKES YOU FEEL GOOD

The AXEL 2 desk boosts employee wellbeing by encouraging users to avoid prolonged sitting and adjust their working position throughout the day. It's an ideal ergonomic solution for private offices, shared workspaces and meeting rooms alike.













Available with either an electric drive or a manual crank, AXEL 2 provides a complete range of desks and meeting tables designed to adapt to every situation and encourage movement throughout the workday.

115



[O] Options



Mobile

Discreet castors with brakes, dia. 40 mm (suitable for all floor types)

Stabiliser feet on the fixed-height versions



Fabric-covered desktop screens

Acoustic or non-acoustic



Cable management

Cable routing (extendable vertical cable channel or magnetic cable housing)
Built-in cable trough on shared-structure desks





For any setting

A wide range of desks and tables to suit private offices, shared workspaces and meeting rooms

Safe

Built-in anti-collision technology (for the electric version)

Powerful electric drive

Twin-drive system (3 telescopic shafts on each side)

Customisable

Multiple cable management solutions

Optional desktop screens available

Choice of adjustment mechanism



Manual crank

Height adjustable from 71.5 to 115.5 cm Crank retracts below the worktop Graduated notches on the leg (1 cm intervals)



Electric drive

Height adjustable from 65 to 130 cm 2-position memory (up to 4 users) Built-in USB charger (A & C) Alarm for scheduling reminders to change position Bluetooth application



[☐ ☐ ☐ Configuration ☐ ☐ ☐ ideas



Individual desk

Whether arranged individually or in pairs, the AXEL 2 desks encourage users to adjust their working position $\,$



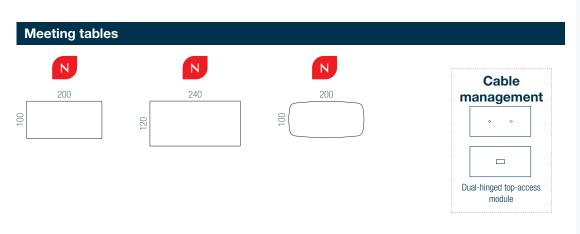
Desk with return

The AXEL 2 range includes desks with returns for a larger work surface For an optimized work surface

Overview

Individual desks 120 > 160 R Cable management N Soft-closing one-way top-access module







Shared-structure desk

The duo version can be used in open-plan workspaces to encourage communication while leaving each user free to choose their working position




Meeting table

Choose from several sizes and shapes to create a dynamic setting for meetings

Shade card

Melamine

Worktops (thk 19 or 25 mm)







N8











N6

Metal

R3

Legs







SG

Fabric







Cat. B
STEP
STEP MELANGE
CHILI



Cat. D
FENICE
CYBER
(acoustic screens only)

PRICE LIST P. 51

Details & availability

VIEW ALL RESOURCES ONLINE





CUSTOMISABLE AND AFFORDABLE

The TWINS screens combine durability and aesthetic appeal. Available in melamine or with a fabric covering, they offer an elegant and affordable way of personalising workspaces















Recycled

Panels made from production rejects and offcuts (fabric-covered versions only)

Practical

Rail-mounted accessories (letter tray, pencil cup)

Choice of material

Melamine or fabric



Overview

Desktop screens



Free-standing screens



$\textbf{Fixing clamps} \ \hbox{-} \ \text{Compatible with worktops of thickness 19 to 30 mm}$



For frontal attachment on individual desks



For frontal attachment on individual desks in face-to-face or bench configuration



Bolt-through attachment for bench desks with a single worktop

Shade card

Melamine

Desktop screens (thk 19 mm), free-standing screens (thk 25 mm)















Fabric

Desktop screens and free-standing screens (thk 25 mm)



Cat. A BONDAÏ



Cat. B STEP STEP MELANGE



Cat. D **FENICE**

Metal

Clamps, feet, rails, accessories





PRICE P.56

Details and availability

VIEW ALL RESOURCES ONLINE





PRIVACY FOR ALL

The SOLANGE desktop screens and free-standing screens elegantly break up larger workspaces to reduce noise and promote concentration.









Thanks to the clever tool-free linking system, multiple screens can be connected together, so workspaces can be re-arranged as required.





Versatile

Different models for different uses: frontal or lateral, movable or desk-mounted

Practical

Accessories can easily be repositioned

Soundproof

Absorbs approximately 50% of ambient noise

Recycled and durable

The desktop screens (H. 40 and 50 cm) have a core made from recycled mattress foam

$[\bigcirc]$ Zooms



Screw-on knobs

Functional and stylish, for attaching an accessory rail



Movable version

The screen can be moved and turned whenever necessary





Convenient

A single connection kit can link together 2, 3 or 4 screens, without tools

Rounded corners

For a contemporary look

Static or mobile

Castors suitable for all floor types

Choice of model

Acoustic or non-acoustic





Connection kit

To link free-standing screens or desktop screens together



Whiteboard

Attaches to a free-standing screen and includes a built-in pen tray



[☐ ☐ ☐ Configuration ☐ ☐ ☐ ideas



Free up work surfaces

Each employee can choose their own accessories



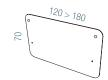
The desktop screen in H. 70 cm functions simultaneously as a modesty panel

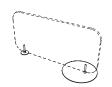


Desktop screens









Fixing clamps - Compatible with worktops of thickness 19 to 30 mm







For frontal attachment on individual desks in face-to-face or bench configuration



Bolt-through attachment for bench desks with a single worktop



Lateral attachment between desks or at desk ends

Shade card

Fabric

Desktop screens and free-standing screens (thk 47 mm))



Cat. A Bondaï



Cat. B Step Step melange



Cat. D Fenice Cyber

Metal

Clamps, feet, rails, accessories



SO



SA



SC



SG

Rails and accessories













Free-standing screens

Accessories

Connection kit







Whiteboard with pen tray and metal clamps



Feet for free-standing screens (single or multiple screens): fixed or on castors





Break up large spaces

Re-arrange the screens as often as necessary

Details and availability

VIEW ALL RESOURCES ONLINE



Storage



Metal pedestals

Page 130 >



Melina

Page 132 >



Economy melamine pedestals

Page 134 >

......



Open storage box

.....

Page 134 >



Leo NEW

......

Page 136 >



Gustave

Page 138 >

.....



James

Page 140 >

......



Armand

Page 142 >

.....



Camille

Page 146 >

.....







Navert

Page 150 >

.....

Page 152 >

Ariv

Self-assembly cupboards

Page 154

•••••••





Filing cabinets

Page 155 >

.....

Shelving

Page 156 >

.....

Lockers

Page 158 >

.....



ACCESSIBLE, CONVENIENT AND SECURE

Our metal pedestals are available as mobile units or desk-height pedestals, providing extra work surface and accessible, convenient and secure storage. The straight, clean lines create a contemporary look that will suit any modern workspace. The metal structure makes the pedestals very sturdy and allows for elegant finishes: concealed castors, recessed handles, decorative tops.















Compact version

Smaller footprint W. 32 cm

Desk height

Return mounted on pedestal D. 60 cm or extension D. 80 cm

Metal

Shell, top, front

Shade card







SC



Melamine

Top













R9

N8 RZ









3

Mobile

with concealed castors





Organised

Built-in pen tray Optional accessories available

Silent

Fitted with silent action runners

Stable and safe

Selective drawer opening, 5th anti-tipping castor

* Suspension file

drawer

Accessible

Front panels with

lateral grip handles

Full-extraction SF*

$[\ \ \ \]$ Zooms



Magnetic bin

Capacity 9L



Set of 3 dividers

Vertical or angled



Cushion pad

(30 mm thick secure to metal top using magnets)

PRICE P.64

Details and availability

VIEW ALL RESOURCES ONLINE





EVERYTHING YOU NEED WITHIN EASY REACH

The mobile MELINA pedestals are designed with practicality in mind. There's even a compact version especially for smaller desks. Whether you choose a return model or an extension, you'll get extra work surface and easy-access, secure storage space. The pedestals are made from melamine, with a top either in the same finish as the desk, or in a contrasting colour.















Accessible

Full-extraction SF* drawer

*Suspension file

Mobile W. 43.2 cm

4 castors (2 with brakes)

Silent

Fitted with silent action runners

Stable and safe

Selective drawer opening, additional 5th anti-tipping castor

[O] Zoom



Handles

Made from metal, in a choice of 3 colours

[O] Option



Cushion pad

With velcro attachment, 25 mm thick

Shade card

Melamine

Shell, top, front panels







N5

R6



R9

RZ

N6

N8









R3



RK*

* RK: only available for mobile pedestals with 2 or 3 drawers

Metal

Handles





SO





SG

PRICE P.66

Details and availability

VIEW ALL RESOURCES ONLINE





Economy melamine pedestals (71)



Selective drawer opening mechanism Anti-tipping SF* drawer Built-in pen tray Castors (dia. 40 mm) or stabiliser feet, depending on model



Mobile pedestals

Top 19 mm thick 1 box drawer + 1 SF* drawer or 3 box drawers W. 43.6 x H. 59.1 x D. 56 cm

*Suspension file









Desk-height pedestals

Top 25 mm thick 3 box drawers +1 SF* drawer W. 43.2 x H. 73.5 x D. 60/80 cm

Shade card

Melamine

Shell, top, front panels





N8



R1

Metal Handles





PRICE P.67

Details and availability

VIEW ALL RESOURCES ONLINE



Melamine

Shell



















R5







RK

Open storage box (49)



← Easy-access storage

D. 80 x W. 43.2 x H. 40 cm

Compatible with desk-height and tower pedestals of W. 43.2 cm and D. 80 cm











ROBUST AND FUNCTIONAL

Discover our metal tower pedestal designed to combine robustness and durability. Ideal for professional workspaces, this vertical storage pedestal optimises space while providing ample, easily accessible storage.















Stable 5th anti-tilt castor

Reversible Choice of opening right or left

Secure locking Key lock

Overview



Shade card

Metal

Shell, top, front panels









Melamine

Top for low tower (thk 25 mm)









R9













PRICE P. 68

Details and availability

VIEW ALL RESOURCES ONLINE





SMART & FUNCTIONAL

Organise your workspace with our GUSTAVE tower pedestal. Thanks to its multiple shelves, it's the perfect space-saving option for a modern professional environment. A practical, stylish solution for a tidy office.



Rail-mounted accessories (optional)



Hanging storage tray for small items



Pen tray



Shelf



Magnetic whiteboard















Silent

Fitted with silent action runners

Optimum grip

Large aluminium handle

Reversible

Shelves can be positioned on the left or right side

Option left

Cable management kit



Individual tower pedestals

Low tower pedestal

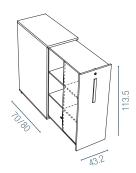






Shared tower pedestals

Double-sided access with secure storage space on each side



Shade card

Melamine

Shell, top, front panels



MG



N5



R8



R7



R6



R9



N8



RZ



R1



R5



R3



N6

PRICE P.69

Details and availability

VIEW ALL RESOURCES ONLINE







[O] 2 types of support leg



Sloping leg Solid wood (ROBIN)



Straight leg Metal (CONECT and ARIAL)





Letter tray

To hang on the back of the storage compartment door















Direct access

Open metal or wireframe cubes

Secure storage

2-compartment unit with lockable doors for personal items

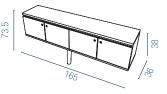
Mail slot

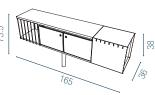
Door with mail slot and optional letter tray

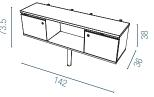
Overview

For bench desks D. 165 cm*

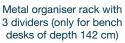
For bench desks D. 142 cm*











Options



Letter tray

Shade card

Melamine

Shell, top, front



























Metal

Cubes, support leg (ARIAL, CONECT), optional extras







SC



Wood/Metal

Support leg (ROBIN)





PRICE P.70

Details and availability

VIEW ALL RESOURCES ONLINE



^{*}Compatible with ARIAL, CONECT and ROBIN bench desks



STORAGE CUPBOARDS FOR ANY OFFICE SPACE

The extensive range of wood finishes and options in the ARMAND range make these ideal storage cupboards for any office.













The range includes cupboards, bookcases and a wardrobe, with a choice of swing doors or sliding doors.





Multiple options

With or without doors Choice of sliding doors or swing doors

Silent

Doors fitted with soft-closing hinges

New H. 100 cm

Designed to sit below a window

Secure

Melamine doors with key-operated lock

Stabiliser feet

Adjustable from inside the unit

$[\bigcirc]$ Zooms



Grey railFor sliding doors



Metal handlesFor swing doors
(choice of 3 colours)

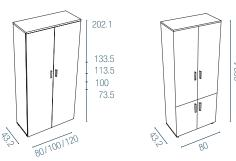


Metal lateral grip handles On sliding doors (choice of 3 colours)

Overview

Cupboards with swing doors

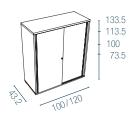
Cupboards with sliding doors



2 melamine doors



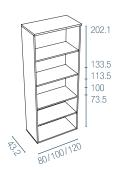
4 melamine doors



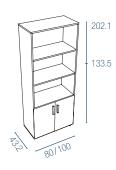
2 melamine doors

Bookcases

Wardrobe**



Open



2 melamine doors



2 melamine doors (2/3 hanging space 1/3 shelving)

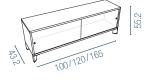
Room divider unit**

Low storage unit**



2 sliding melamine doors Upper module with 2 Altuglas®

Option: decorative top, melamine or metal shelves ** Not available in RK



2 sliding Altuglas® doors

Shade card

Melamine

Shell, top, front panels





R9

MG



R7*



R6



R5



N6





R9

R7: doors only

Metal

Handles



SB



Altuglas®

Doors



PRICE P.71

Details and availability

VIEW ALL RESOURCES ONLINE





FLEXIBLE, PERSONAL STORAGE LOCKERS

CAMILLE makes life easier for your visitors and employees, providing a secure space where they can lock up personal items.













CAMILLE lockers can be fitted with either single or double doors, with or without mail slots. They are big enough to fit a bike or motorcycle helmet, or even a piece of hand luggage. The doors are available in melamine or metal, with a choice of lock (key or combination lock).

:





Choice of material

Metal or melamine doors

Choice of door

Single door (fits a motorcycle helmet)
Double door (fits a small piece of hand luggage)

Silent

Doors fitted with dampers

Ventilated

Perforations in the rear for airflow

$\begin{bmatrix} \bigcirc \end{bmatrix}$ 2 types of lock



Key

For melamine doors

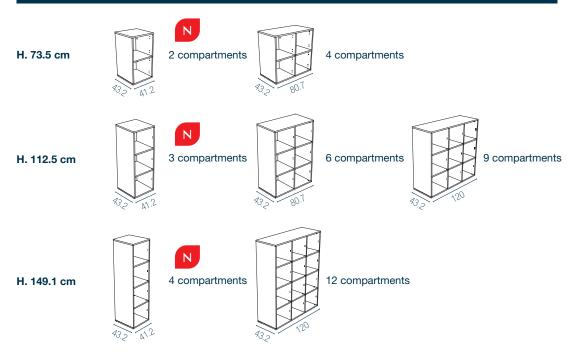


Combination lock

For metal or melamine doors

Overview

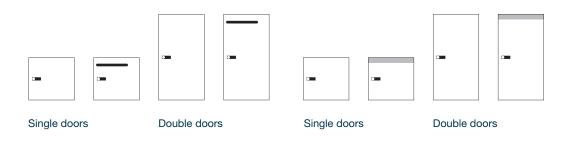
Structure (delivered fully assembled)



Doors (with or without mail slot)



Melamine (key or combination lock)



Single door for 1 compartment - Dimensions: W. $37.4 \times H$. $34.9 \times D$. 39 cm Double door for 2 compartments - Dimensions: W. $37.4 \times H$. $71.5 \times D$. 39 cm (Additional shelf available as an option)

[O] Options



4 square ABS feet Height 5 cm



Metal base with feet Height 20 cm




Letter tray with name holderTo hang on the back of a melamine door

Shade card

Melamine

Shell, doors







R6 R9



N8 RZ





* R7/R8: Doors only

Metal

Doors, base, letter tray











Details and availability

VIEW ALL RESOURCES ONLINE



Navert



Fire-resistant

M1 fire-resistant PVC tambour doors



Elegant finishes

Terminal slat in same colour as shell White shelves for white units; black shelves for other finishes

Flat base

Easy access to files in lower section

Space for up to 5 lever-arch shelves

Built-in shelf for suspension files in upper section





The stabiliser feet

Adjusted from inside the unit



Easy opening

Recessed rectangular handles

















For filing

- Shelving for standard folders or suspension files (metal shelf with rail system)
- Vertical dividers (H. 18 cm) to optimise use of shelving space
- Telescopic cradle for easy access to suspension files (with selective opening system)

For viewing files

Telescopic reference shelf mounted on full-extraction runners

Easy installation

Units come with markers for positioning the shelves and telescopic cradles (25 mm intervals)

Shade card

Metal

Shell











SC

SD



SG

PVC

Tambour doors











SG







Melamine top (25 mm thick), available in same finishes as desk worktops

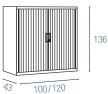
Single- or two-tone finish (see Price List)

Overview

High cupboards



Intermediate cupboards







Desk-height cupboards



PRICE P.75

Details and availability

VIEW ALL RESOURCES ONLINE



Ariv



Fire-resistant

M1 fire-resistant PVC tambour doors



Elegant finishes

Terminal slat in same colour as shell



Files are easy to view and access

Fully retractable tambour doors

Space for up to 5 lever-arch shelves

Built-in rail for suspension files in upper section (except H. 72.1cm and counter-top cupboard)

Magnetic closure



Stabiliser feet

Adjustable from inside the unit



Easy opening

Recessed rectangular handles

















For filing

- Shelving for standard folders or suspension files (metal shelf with rail system)
- Vertical dividers (H. 19 cm) to optimise use of shelving space
- 16-compartment sorting unit for A4 documents W. 104 x D. 33 x H. 32 cm (to place on a shelf of width 120 cm)
- Telescopic cradle for easy access to suspension files (with selective opening system)
- Cross-partitions and overflow hoops for forward-facing suspension files (not compatible with cupboard size W. 80 x H. 72.1 cm)

For viewing files

Telescopic reference shelf mounted on full-extraction runners

Easy installation

Units come with markers for positioning the shelves and telescopic cradles (20 mm intervals)

Shade card

Metal

Shell





SD











SG

PVC

Tambour doors









SG





Single- or two-tone finish

Melamine top (25 mm thick), available in same finishes as desk worktops

(see Price List)

135

105

100/120

80/100/120

Desk-height cupboards

Overview

198

High cupboards

80/100/120





80/100/120

100/120

100/120



Counter-top cupboards

Intermediate cupboards

160.8

118.3



PRICE P.76

Details and availability

VIEW ALL RESOURCES ONLINE



Self-assembly cupboards



Fire-resistant

M1 fire-resistant PVC tambour doors

Secure, magnetic closing

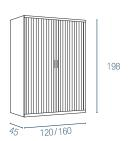
Terminal slat with a 2-point lock

Shelving for standard folders or suspension files

Space for up to 5 lever-arch shelves

Suitable for suspension files thanks to a rail in the upper section

Overview



Shade card

Metal & PVC



Light grey



Graphite grey







Filing cabinets









Central locking mechanism

Master key available on request

Stable and safe

mechanism and anti-tipping safety feature

Ergonomic handles

with integrated label holder

Telescopic ball-bearing runners

with end-of-run damping

Suspension file drawers

Option

3 heights: 71.1 / 101.6 / 132.4 cm (W. 41.3 x D. 62.2 cm)

Selective drawer opening

A4 format

Grooved base to receive dividers

Economy filing cabinets



PVC handles with integrated label holders

(labels not supplied)

Lock

on every other drawer

Ball-bearing runners

that open to 80% depth

Suspension file drawers

A4-format

2 heights: 67.2 / 128.2 cm (W. 41.3 x D. 40 cm)

Shade card

Shade card

SD

SB

SC

Metal

Metal

PRICE P.77

ONLINE

Details and availability **VIEW ALL RESOURCES**



SO



SB



SG

PRICE P.77

Details and availability

VIEW ALL RESOURCES ONLINE







Tubular frame shelving



Interlocking parts

For quick, tool-free assembly

T-shaped uprights

Made from steel (thickness 7 mm)

Shelf composed of 3 or 4 crossbars

Made from galvanised steel (200 kg max. load per shelf)

Hardboard shelf tops

optional

Overview









Shade card

Metal Painted uprights



Metal
Galvanised uprights



ZJ

PRICE P. 78

Details and availability

VIEW ALL RESOURCES ONLINE



Multi-purpose shelving





Stable

Cruciform braces at the rear

Solid steel shelves

Uprights 35 x 35 mm

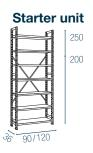
120 kg max load

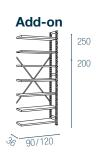
Per shelf

Shelving for standard folders or suspension files

Metal shelf with rail system

Overview











Shade card Metal Painted Metal Galvanised VIEW ALL RESOURCES ONLINE SCSD ZJZJ

Shade card

Metal

Shell and doors



SDSD Grey/grey



SDSK Grey/blue

PRICE P.80

Details and availability

VIEW ALL RESOURCES ONLINE



Industrial lockers



Dirty industrial use

One-piece construction or self-assembly

Lockers include a shelf-mounted coatrail

Recessed label holder

(labels not supplied)

Ventilation

Air vents in upper, lower and rear sections

Secured using a padlock hasp (padlock not supplied)

Fitted with a vertical partition

To separate clean from dirty clothes (only on the models for dirty industrial use)

Shade card

Metal

Shell and doors



SDSK Grey/blue



SDX₁ Grev/ Graphite Grey

Multi-compartment lockers



Self-assembly lockers

Shelf-mounted coat rail

Air vents

in upper and rear sections

Theft-proof partitions

between adjacent compartments

Doors secured with a padlock

(padlock not supplied)

PRICE P. 80

Details and availability

VIEW ALL RESOURCES







Ecolabel





[O] Options



Sloping tops

H. 13 x D. 50 cm

For one-piece construction or self-assembly lockers



Bench base with legs

H. 25 x D. 80 cm

For one-piece construction or self-assembly lockers Available widths: 60, 80, 90 or 120 cm



[O] Free-standing benches



Height-adjustable feet

L. 120, 160 et 200 cm



Metal base

Tubular square metal legs with stabiliser feet (Light grey)



Standard base with legs

H. 15 x D. 50 cm

For self-assembly lockers Available widths: 60, 80, 90 or 120 cm



Set of 4 feet

H. 15 cm

For one-piece construction lockers

Slatted seat

Varnished light beech seat composed of 3 slats





Meeting spaces







Arial

Page 164 >

Robin

Page 170 >

Karl

Page 172 >









Modulo NEW

Page 178 >



.....

Page 182 >

Page 186 >











Martin

Page 192 >

.....

Ping

Page 196 >

.....

Chatbox

Page 198 >

.....







Emi

Page 202 >

.....

Folding tables

.....

Page 203 >

Multi-purpose tables

.....

Page 204 >



Flip-top tables

.....

Page 206 >



Eloise NEW

.....

Page 210 >



Elisa NEW

.....

Page 214 >



Evasion

Page 216 >



Lucie

Page 218 >

......



Gaby NEW

Page 220 >

......

163



FLEXIBILITY FOR AGILE WORKSPACES

The ARIAL tables are all about versatility, with different heights and depths to suit various meeting/training scenarios. Some models can also be fitted with castors.













The castor-mounted versions provide even more flexibility, allowing users to quickly re-organise a room for different activities.





Different heights

H. 73.5 cm or 104.5 cm (all tables)

H. 90 cm (D. 80 cm only)

Multiple shapes and sizes

Square or rectangular Narrow tables Large capacity meeting tables

Cable management options

Cable ports for direct connectivity or central dual hinged top-access module

User-friendly & stable

Footrest on high tables for user comfort Bracing wires for added stability





Fixed-height bridge legs

Height 73.5, 90 or 104.5 cm



Mobile bridge legs

Height 73.5 or 104.5 cm





Clip-on magnetic casing

For vertical cable routing



Configuration ☐ ideas



Work

Take a moment to read a report or correct a document



Relax

Choice of 2 heights for the table D. 80 cm: H. 73.5 or 104.5 cm





Mobile versions for day-long flexibility



Concentrate

Each member of the team has their own quiet workspace. The SOLANGE screens provide privacy so that everyone can concentrate.



Meeting

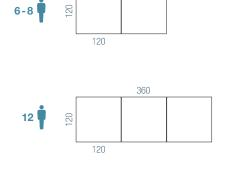
Mobile tables make it easy to transform a space for different activities. The MARTIN mobile multimedia unit allows the team to check in with colleagues who are working from home.

Overview

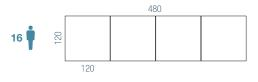
Large capacity tables

H. 73.5 and H. 104.5 cm

Castor-mounted version available




240






Shade card Melamine Worktops (thk 25 mm)

















Cable

management

Dual hinged top-access module



SMOOTH, MODERN LINES

The ROBIN range is instantly recognisable thanks to its elegant beech legs. The modern, Scandi-inspired design adds natural style and warmth to any workspace. Available in different formats, ROBIN is ideal for furnishing meeting spaces.















A wide range of uses

Various sizes and formats, 2 heights, small tables or large capacity tables

Comfortable and attractive

Stylish footrests with bracing bars for optimum stability

Cable management options

or central dual hinged top-access

Cable ports for direct connectivity module


Overview

2 heights: H. 73.5 and H. 104.5 cm

Square tables

Rectangular tables

140 / 160





100

Round table Wood

Legs



Metal

MS

Shade card

Worktops (thk 25 mm)

MG

N5

R9

R1

Metal plates, footrests

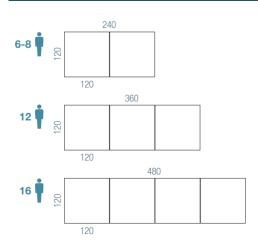
so

ZC

SG


Melamine

Large capacity tables



120

Cable management



The ROBIN range also includes desks p. 100 and p. 76

PRICE P. 87

Details and availability

VIEW ALL RESOURCES ONLINE





SMART, ELEGANT TABLES FOR SOPHISTICATED MEETING ROOMS

The clean lines, elegant style and fine materials of the KARL range will add a touch of sophistication to any meeting room. Its solid oak base, combined with the different colours of the tops, creates a distinctive, premium look.











KARL tables are available in multiple formats, with the largest models seating up to 20 people, and have convenient dual-hinged top access modules.





Multiple shapes and sizes

Square and rectangular models seating 6 to 20 people

Discreet cable management

Cable management integrated into the base

Structural cable channel

Allows cables to be routed below the worktop and down the legs

$[\bigcirc]$ Zooms



Elegant workspaces

Soft shapes (rounded corners on worktops) and noble materials (solid oak legs)



$[\bigcirc]$ Zooms



Cable management

Cables are concealed by a wooden screw-on cover (on tables with a top-access module)





Soft-closing dual hinged top-access module

Built into the worktop, in a matching finish (except for finish RK (Black wood), which has a plain black top-access module)



Configuration \Box



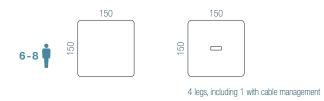
Choose chairs to suit your style ISABEL chairs for an elegant, timeless style



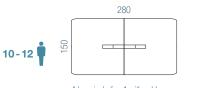
SCOTT chairs for a contemporary feel



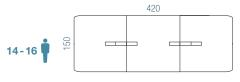
Square tables



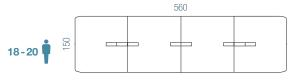
Rectangular tables



4 legs, including 1 with cable management



6 legs, including 1 with cable management



8 legs, including 2 with cable management



Meet & discuss

The square model is ideal for smaller meeting rooms or for creating a discussion space in an office



The large rectangular models are perfect for premium workspaces

Shade card

Melamine

Worktops (thk 25 mm)



N5



R7



RK

Metal

Structure



ZC



ZG



ΖP

Wood

Legs



CM



Details and availability

VIEW ALL RESOURCES ONLINE





MODULAR MEETING TABLES WITH DIRECT CONNECTIVITY

The MODULO tables can be combined to create open and closed layouts of different sizes, making them ideal for large meeting and conference rooms. Extension kits are available for even greater size flexibility.















Infinite layout possibilities

Oval, elliptical, round, U-shaped, V-shaped and diamond-shaped tables From 10 to 20 people or more thanks to extension kits

Customisable

Choice of legs: panel or metal Possibility of adding a matching modesty panel

Cable management options

Worktops with pre-drilled holes for cable ports or top-access modules

[O] 3 types of base



Panel legs Melamine, thk 30 mm



Round metal legs

Dia. 70 mm



Tapered metal legs

With or without integrated cable housing



$[\bigcirc]$ Zooms







Multiple power management options

Pre-drilled holes for optional cable ports with direct connectivity (1PC or 1PC + USB A & C)

Pre-cut opening for one-way topaccess module (module only, or module with socket feed and built-in cable trough and guides) Cable guide between two cable troughs (compatible with panel legs and metal legs)

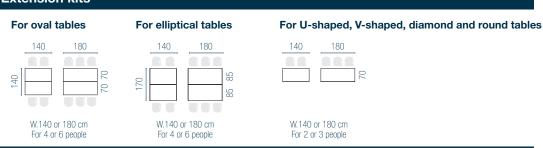
Overview Tables Oval tables Elliptical tables U-shaped, V-shaped, diamond and round tables 320 275 320 140 10 270 140 140 140 140 360 315 ø 270 180 460 180 410 577 140 16 140 142.5 140 600 450 Cable management 18 140 140 For optional cable ports 180 (1 or 2 pre-drilled holes, 640 depending on worktop type) 20 170 One-way top-access module (to be ordered separately)

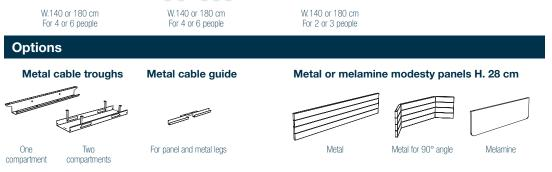


If you require a custom layout, please contact your sales representative

140

180





PRICE P. 90 Details and availability VIEW ALL RESOURCES ONLINE

Shade card

MG

R1

R3

N6

RK

SO

SA

SG

Metal Legs

MelamineWorktops & legs

(thk 30 mm)



THE CONNECTED TABLE

In response to new ways of working, ALMA offers complete solutions for your presentations and videoconferences. Available in a standard height or high table version, with an optional vertical extension to accommodate a screen.














The ALMA table also offers discreet and easy connection via horizontal and vertical cable management. A turnkey solution adapted to hybrid working for spaces that are as organised as they are connected.







Horizontal cable management

Pivoting cover at end of table for access to a cable trough



Vertical cable management

Cable trough to hold socket feeds, with a zipped vertical cable sheath (included)



Screen mount included

For screens up to 42 inches, max. 45 kg and Vesa 200 x 200 Removable cover included





Sleek, graphic lines

Metal structure with square section, 30 x 30 mm Single worktop size, W. 100 x D. 180 cm

A variety of configurations

Available in 2 heights, with or without a vertical extension for a screen

Optimum cable management

Horizontal and vertical cable management

Shade card

Melamine

Worktops (thk 25 mm)







R9





N8





RZ

R1 R5





Metal

Structure & hinged cover



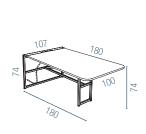


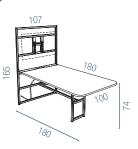
ΖP

Overview

Tables H. 74 cm

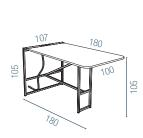
With or without an extension for a screen*

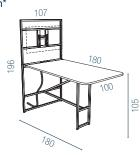




Tables H. 105 cm

With or without an extension for a screen*





^{*} Screen mount included. Screen not included. Cable trough and zipped sheath included.

PRICE P. 99

Details and availability

VIEW ALL RESOURCES ONLINE





A DYNAMIC, CUSTOMISABLE TABLE

Our NOMAD table adapts to users' needs throughout the day. Thanks to the clever sit-stand height-adjustment system, the worktop can be raised or lowered in just a few seconds.













The tables come in fixed and mobile versions and are perfect for creating sociable, inspiring spaces for work, meetings or breaks. Last but not least, a wide variety of optional accessories make this a truly comprehensive and customisable range.





Multi-purpose

Ideal for project work, breaks, coworking and informal meetings Fixed and mobile versions available Two or more tables can be linked together (fixed tables only)

Sit-stand solution

2 height positions, manual adjustment: seated (H. 73.5 cm) and standing (H. 104.5 cm) Quick and easy adjustment – can be done by one person

Customisation options

Wide range of accessories available

Legs

A-shaped frame (cross-section 60 x 30 mm)

$[\bigcirc]$ Zooms



Footrest

Double-bar design for instant comfort



Multi-purpose

Cable reel that can double up as a bag hook



Adjustable

Thanks to a mechanism under the worktop and guide rails on the legs, the worktop can be raised and lowered easily and safely



$[\bigcirc]$ Zooms



Mobile version

4 Black castors with brakes, Ø 75 mm, suitable for all floor types
Stabiliser feet on the fixed version



Soft, rounded lines

Rounded corners on worktops (thickness 19 mm)



☐☐☐☐ Configuration☐☐☐☐ ideas



Meet

An inspiring space for dynamic meetings and brainstorming sessions



Relax

Perfect for creating a pleasant, inviting area within a workspace



Sit-stand tables

Worktop (plain), W. 180 x D. 90 cm



200

Mobile table



200

99.5

Starter

Fixed tables



R1

MG

Shade card

Worktops (thk 19 mm)

Melamine



Metal

Frame and legs Textured finish



ZO



ΖP

Metal

Accessories Smooth finish



SO



ZG



SG

Accessories

Power management tray

(Socket outlets sold separately)



Storage caddy





Add-on

Decorative plants



Whiteboard with pen tray







NOMAD encourages discussions and creativity

Hot-desking

An ideal solution for hot-desking scenarios and flexi-spaces – sitting or standing, it's up to you!



Share & Create

PRICE P. 100
Details and availability
VIEW ALL RESOURCES

ONLINE



A USEFUL ADDITION TO ANY AGILE WORKSPACE

Brainstorming sessions, presentations, informal meetings... MARTIN will come in useful in all kinds of office settings. It's a multimedia wall, whiteboard and storage cupboard all in one. Simply turn it around depending on which side you need.













The unit is castor-mounted so it can be moved around easily, and comes with discreet cable management solutions to keep things tidy. A smart solution that can transform any part of an office into an agile workspace.



3 models to choose from:

Single- or double-sided, with either a storage cupboard or an open space for foot stools









Mobile

Easy to move around thanks to the four castors (with brakes; all floor types) and sturdy frame

Connected

Includes a bracket for a flatscreen monitor

Cable grommet or power socket in the front panel

Magnetic whiteboard

Dry-wipe surface, with magnetic strip at the top





Discreet cable management

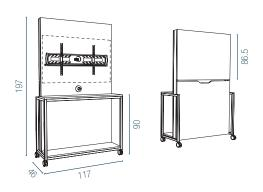
Perforation on each side with adjacent cable reel (double-sided model only)

Removable panel for cable access

Overview

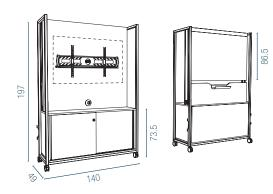
Single-sided unit

Multimedia wall with shelves



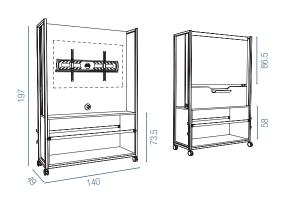
Double-sided unit

With lockable storage cupboard



Front: multimedia wall + storage compartment (2 sliding doors)
Back: whiteboard

With open space for ZÉLIE foot stools



Front: multimedia wall Back: whiteboard Open space accessible from both sides (for optional ZÉLIE foot stools)

[○] Zooms



Whiteboard



Clip-on strap

With integrated pen tray (same colour as To secure the ZELIE foot stools the structure)

Shade card

Melamine/Metal

Panels (thk 19 mm), storage cupboard/ shelves, structure



MGZO



R9ZP

Melamine

Central panel



MG



R1



R3



N6

PRICE P. 102

Details and availability

VIEW ALL RESOURCES ONLINE





THE MEETING TABLE THAT GETS THE MIND AND BODY MOVING

Lighten the mood after long meetings with the PING table. The 6-seater table transforms in seconds into a fully functional ping-pong table complete with net, rackets and balls. Its solid wood legs and blue top bring a warm, modern style to communal areas.















Colourful, natural tones

Perfect for creating a pleasant Shock- and scratchspace for work and relaxation alike

Durable

resistant melamine top

Transforms in seconds Ping-pong kit

Extendable net with adjustable posts to fit different worktop thicknesses

included

1 net, 2 paddles and 2 balls





Solid beech legs

Metal plate in same colour as edge banding





Drawer

For storing the ping-pong kit

Shade card

Melamine

Worktop (thk 19 mm)



R6*

* White edge banding

Metal/Solid wood

Legs



ZOMS

PRICE P. 102

Details and availability

VIEW ALL RESOURCES ONLINE





PRIVACY, QUIET & COMFORT FOR BUSY WORKSPACES

The CHATBOX acoustic pods are an alternative to conventional meeting rooms. Their small footprint means they can easily be installed in shared workspaces to give employees a quiet, private space to get some work done, chat with a colleague, or make phone calls. The innovative concept optimises shared workspaces in a way that boosts both productivity and employee well-being.









Connectivity solutions

Built-in power socket and USB-A and USB-C ports

Effective, silent ventilation

Continuous fresh air supply

LED lighting

Controlled by a presence detector

Reversible door

Hinges on right or left (to be decided upon installation) Magnetic closing system

Mobile version

Stylish

The optional mobility kit makes it easy to move pods around the office without dismantling them

Black or white metal external side

panels (attached with magnets)



Integrated electrical supply

Power socket + USB-A and USB-C ports



Integrated ventilation

Discreet and silent



LED lighting

With presence detector



☐☐☐ Configuration ☐☐☐ ideas



Chat

Add a stool for quick phone calls.




Meet

All the pods (2, 4 or 6 people) have built-in cable management solutions for easy connectivity.

Overview

CB1 CB2 CB3 With writing shelf 1-4 Unfurnished With fixed central table CB2 CB3 Unfurnished With fixed central table 4-6 Unfurnished With fixed central table













Emi

Unique style

Matching tables and chairs

Elegant touches

Chrome legs and castors, and black edging to match the modesty panel

Optimised storage

Flip-top design for nested storage

Mobile

Castors for soft or hard floors

Shade card

Melamine

White worktop (thk 25 mm) with black edging



Metal Legs





















Folding tables

Easy storage

Folding is quick and easy

Optimised storage

Optional transport/storage trolley. Capacity:

10 folding tables

20 4-leg standardchairs

or 14 folding chairs

Rectangular and half-moon

Modular

Half-moon tables

tables (rounded corners)

Overview

Rectangular tables









Zooms









Release handle for folding the legs

Combine tables to create a meeting table











PRICE P. 104

Details and availability

Shade card

Worktops (thk 25 mm)

MG

R1

R5

R3

SQ


SG

Metal Legs

Melamine

VIEW ALL RESOURCES ONLINE





Multi-purpose tables

Overview

Rectangular tables







Half-moon tables







Trapeziform tables

















Affordable and modular

A budget-friendly solution for furnishing meeting rooms and workspaces

Choice of shapes

Rectangular, half-moon and trapeziform worktops

Legs

Metal legs, cross-section 30 x 30 mm, available in 3 colours

Structural frame in smooth graphite grey finish

Legs fitted with stabiliser feet

[☐] Configuration ☐ _] ideas



Square table

4 rectangular tables



U-shaped table

4 rectangular tables + 3 trapeziform tables



Oval table

2 rectangular tables + 2 half-moon tables

Shade card

Melamine

Worktops (thk 19 mm)







R5

Metal

Legs



so



SA



SC

PRICE P. 105

Details and availability

VIEW ALL RESOURCES ONLINE





MODULAR AND CLEVER

Flip-top tables are perfect for training spaces and meeting rooms as they're quick to set up and rearrange. They can be used individually or linked together, and the flip-top design allows them to be nested horizontally to optimise storage space. Available with or without openings for top-access modules to suit different uses.

















Multi-purpose

Suitable for training areas and meeting rooms

Flexible, modular system

Simple, rapid system so furniture can be rearranged easily
Different worktop shapes available: rectangular, half-moon, oval, rectangular with 90° rounded corner

Mobile

4 black castors with brakes (suitable for all floor types)

$[\bigcirc]$ Zooms



Fast, safe mechanism

Release bar under the table top for storing tables



Optimised storage

With their tops tilted, the tables can be nested for storage



Quick and easy tool-free assembly

Linking kit included, secured by knurled knobs



□ □ Options



Power management

Opening for a soft-closing one-way top-access module



30 cm cable trough below the topaccess module to hold a socket feed



Fabric modesty panel

Folds below the work surface when the table is folded

Overview

Rectangular tables

Oval table



Cable management



One-way top-access module (not available on oval table)

120 > 160





Extensions for rectangular tables

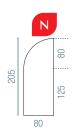
Half-moon worktops

Rectangular tables with 90° rounded corner

(Right or left angle)







Options

Fabric modesty panel

(For rectangular tables with or without a 90° round corner)



☐☐☐ Configuration



Individual tables

Rectangular or oval; different sizes



Combinations

2 rectangular tables + 2 half-moon extensions

Shade card

Melamine

Worktops (thk 25 mm)







N5

RZ

N8











R1

Metal

Legs









Fabric

Modesty panel



Cat. A Bondaï



Cat. B Step Step melange Chili



Cat. D Fenice Cyber

PRICE P. 106

Details and availability

VIEW ALL RESOURCES ONLINE





FOR MEETING ROOMS AND EATING AREAS

ELOISE tables are ideal for furnishing meeting and catering areas, offering a wide choice of bases, tops and finishes.













With its simple lines and practical design, the ELOISE range is a versatile furnishing solution for eating areas, relaxation areas and meeting rooms alike.



[☐ ☐ ☐ Configuration ☐ ☐ ☐ ideas







A 4-leg meeting table to seat up to 8 people; available in two sizes





Choice of shapes and leg types

Square, round, rectangular and barrel-shaped tops

Central stem leg, or 4-leg design

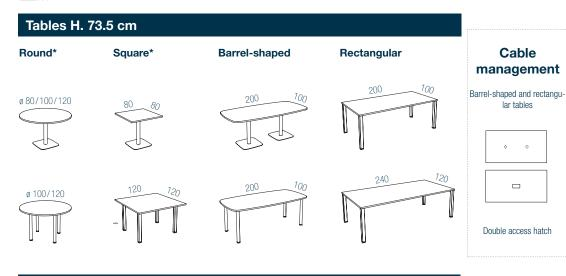
Two heights

Standard, or high version for quick breaks

Choice of material

Laminate or melamine

Overview



High tables H. 104.5 cm




^{*} Available in melamine and laminate

Shade card

Melamine

Worktops (thk 25 mm)





R9







R1



N6

R3



RK

Laminate

Worktops (thk 23.6 mm)





Metal

Legs







SC





More choices available

PRICE P. 107

Details and availability

VIEW ALL RESOURCES ONLINE



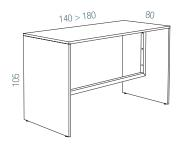


FOR WORKSPACES AND MEETING ROOMS

ELISA offers a range of high tables, available in 2 depths. The narrow version (D. 40 cm) has a built-in power socket, making it a handy workstation for quick tasks. The deeper model is ideal for meeting rooms or break areas.

Overview

High tables H. 105 cm















Strengths



Sturdy and comfortable

Panel legs with structural metal frame that can be used as a footrest. Stabiliser feet.

1 height, 2 depths

High table for solo or group use. Available in 2 depths and several widths.

Optimised power management

Horizontal and vertical cable management (tables D. 40 cm)

Shade card

Melamine

Worktops and legs (thk 25 cm)





MG





RZ



R5





R3

Metal

Frame









SC





More choices available

$[\bigcirc]$ Zooms



Table-top power socket

Pre-drilled opening for optional cable port with direct connectivity (D. 40 cm only)



Vertical cable management

Magnetic housing to be positioned on the metal frame

PRICE P. 109

Details and availability

VIEW ALL RESOURCES ONLINE





NATURAL STYLE

The EVASION range subtly combines metal and natural beech for a light, contemporary look. Matching chairs are available for all the tables. Available in several shapes and sizes, EVASION fits in just as easily in restaurant spaces as it does in meeting rooms.

Overview

Tables H. 73.5 cm Tables H. 110 cm













Natural style Solid beech legs

Choice of shapes Round, square

and rectangular tables

Two heights
High (H. 110 cm) or
standard (H. 73.5 cm)

Easy-clean & hardwearing

Stain- and scratch-resistant laminated worktops

Shade card

Laminate

Worktops (thk 23.6 mm) Plywood edge banding



HZ



vw

Metal/Wood

Legs

Textured finish



ZOMS



ZPMS

Legs Smooth finish



SOMS



SGMS

$[\bigcirc]$ Zooms



Metal insert combined with solid wood

White or black for a modern touch



Plywood edge banding

Beechwood finish

PRICE P. 110

Details and availability





VERSATILE AND COLOURFUL

LUCIE is the ideal table for leisure and catering areas. Available in several shapes and sizes, with a multitude of colours and materials to choose from, there's a model to suit any furnishing style.

















Choice of versions

Choice of 2 heights (standard or high), with a round or square top

Indoor & outdoor usage

Melamine top, metal base (Indoor) Corrosion-resistant metal top and base (Outdoor)

Overview

Indoor tables

Available in H. 73.5 and 104.5 cm







Outdoor tables

Available in H. 73.5 and 104.5 cm







Shade card Indoor tables

Melamine

Worktops (thk 25 mm)















Metal



ΖP

Outdoor tables

Metal

Worktops (thk 3 mm), base



ZPSG

PRICE P. 111

Details and availability





RETRO STYLING

Created by our Design Studio, GABY is ideal for furnishing catering areas. The bistro-inspired design creates a distinctive, welcoming look. Comprising tables, chairs and stools in a range of finishes, GABY creates a friendly, authentic atmosphere.















Bistro look

Perfect for furnishing catering areas

Full range

Choice of two heights Matching chairs and stools available

Variety of materials and colours

Melamine and laminate

Overview





Tables H. 105 cm



The GABY range also includes chairs and stools, p. 262

Shade card

Melamine

Worktops (thk 25 mm)







R7













Laminate

Worktops (thk 23.6 mm)





Metal

Legs



ΖP

PRICE P. 110

Details and availability







Office chairs



Mia

Page 226 >



Alter

Page 227 >

.....



Oscar 2 NEW

Page 228 >



Leon

Page 230 >



Gabin NEW

...

.....

Page 232 >



Opus

Page 233 >

.....



Eliott

Page 234 >

.....



Manhattan

.....

Page 236 >



Attitud

Page 237 >

.....



Seven

Page 238 >

.....



24H Pro

Page 239 >

.....



Polyurethane

Page 239 >

.....



Scan the QR code for advice on how to adjust your chair





Mia

Comfort for the back

Backrest adjustable for height (+5 cm) and depth (+3 cm)

Permanent contact mechanism

Ergonomic articulation system where the backrest adjusts itself to the user's back, while the seat remains fixed

Choice of options

With or without armrests

Shade card

Fabric

Seat and backrest



ВІ Black

BE

Blue

Nylon Base

SV Black

Mechanism

Permanent contact



PRICE P.114

Details and availability













Alter

Optimum back support

Height-adjustable fabric backrest (+7 cm) Backrest locking: 4 positions (fabric backrest) or 3 positions (mesh backrest) Backrest tension adjustment with front knob

Synchro mechanism

Synchronised seat and backrest tilt system

Armrests

Fixed or 1D

Shade card

Fabric

Seat and backrest



ΚE Black



Blue



ΤI Black



SV Black

Mechanism

Synchro



PRICE P.114

Details and availability











Oscar 2

Desks and Tables ARIAL, p. 86/104 -Desktop screens and free-standing screens SOLANGE, p. 122





Armrests 1D or 4D



Adjustable lower back support

Mesh: + 7.5 cm Fabric: + 5 cm



Stylish backrest Frame with smooth lines













Strengths



Optimum back support

Fixed fabric or mesh backrest with integrated adjustable lower back support

High position

Draughtsman version

3 mechanisms

Synchro self-regulating Synchro comfort Synchro ergonomic with seat-depth adjustment

[O] 2 types of backrest



Fabric backrest



Mesh backrest

Shade card

Fabric

Seat and backrest



Cat. A Bondaï



Cat. B Step Step Mélange



Cat. C Secret

Polypropylene

Backrest



Black

Mesh

Backrest



IW Black

Nylon/Aluminium

Base



SV Black



SQ Chrome

Mechanisms

Synchro



Self-regulating - Comfort - Ergonomic with seat-depth adjustment

PRICE P.115

Details and availability







[O] 3 types of backrest





Fabric on both sides





Upholstered front, polypropylene rear



Mesh backrest









Strengths



Optimum back support

(+6 cm)

Lower back support integrated into mesh backrest (+6 cm)

Firm support

Injection moulded foam seat, 4 cm thick

Mechanisms

Synchro ergonomic with seat-depth adjustment Lateral hand lever

Intuitive backrest height adjustment

$[\bigcirc]$ Zooms



Armrests

1D or 4D



Slider release buttons

For backrest height adjustment

Shade card

Fabric

Seat and backrest



Cat. A Bondaï



Cat. B Step



Cat. C Secret

Polypropylene

Backrest



Black

Mesh

Backrest



ΗВ Black

Nylon / Aluminium

Base



SV



SQ Chrome

Mechanisms

Synchro



- Lateral hand lever - Synchro ergonomic with seat-depth adjustment

PRICE P.116

Details and availability





Gabin

NEW

Optimum back support Comfortable seat

Fixed mesh backrest with integrated adjustable lower back support (+ 6.5 cm)

Seat with enhanced curvature at the front to improve blood circulation

Choice of options

Height-adjustable headrest 1D or 4D armrests

Mechanisms

Synchro comfort Synchro ergonomic with seatdepth adjustment

Shade card

Fabric

Seat



Cat. A BONDAÏ



Cat. B STEP STEP MELANGE CHILI



Cat. C

SECRET



Cat. E

Mesh Backrest



IL Black

Nylon/Aluminium





SV Black



SQ Chrome

Mechanism

Synchro



Comfort Ergonomic with seat-depth

PRICE P.117

Details and availability













Opus

Optimum back support

Height-adjustable backrest (rack and pinion mechanism: + 6 cm) (W. 51 cm) Optional lower back support for mesh backrest only (+ 11cm)

Comfortable seat

Wide, comfortable seat

Optimum neck support

Headrest tilts (45°) and is height-adjustable (+ 6 cm)

Ergo+ version for greater comfort

Negative tilt 360° swivelling chrome armrests Greater seat adjustment range

Shade card

Fabric

Seat and backrest



Cat. A BONDAÏ



STFP STEP MELANGE **CHILI**



Cat. C SECRET



Cat. E LEATHER



Mesh

ΙZ Black

Nylon/Aluminium

Base



SV Black



SQ Chrome

Mechanisms

Synchro



Comfort Ergonomic Ergo+ with negative tilt adjustment

PRICE P.118

Details and availability







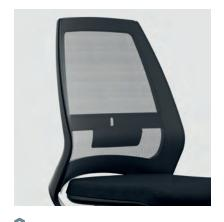









$\begin{bmatrix} \bigcirc \end{bmatrix}$ 3 types of backrest







Fabric backrest
(High or low backrest)



Padded backrest











Excl. Excluding padded backrest

Strengths

High position

Draughtsman version

Optimum back support

Fixed fabric or mesh backrest with integrated adjustable lower back support (+ 6 cm) (injection mou 40 mm thick)

Comfortable seat

Firm support (injection moulded foam, 40 mm thick)

Mechanisms

Synchro self-regulating, with seat-depth adjustment Synchro with lateral hand lever, with seat-depth adjustment

Shade card

Fabric

Seat and backrest



Cat. A Bondaï



Cat. B Step Step Mélange



Cat. C Secret



Cat. E

Polypropylene

Backrest



Black

Mesh

Backrest



IW Black

Nylon/Aluminium

Base



SV Black



SQ Chrome

Mechanisms

Synchro



 Self-regulating
 Lateral hand lever (both with seat-depth adjustment)

PRICE P.119

Details and availability

VIEW ALL RESOURCES ONLINE





3D armrestsSoft-touch finish



Seat-depth adjustment

Adjustment button built into the seat





Manhattan

Generous headrest

Full-width fixed headrest for good neck support

Forward axis tilt

Tilting system: backrest and seat tilt together

Elegant styling

Fixed chrome armrests with soft-touch finish

Shade card

Leather

Full grain leather Seat and backrest



Mechanism

Forward axis tilt





PRICE P.120

Details and availability















Attitud

Comfort

Ample, comfortable seat (W. 52 cm) Height-adjustable backrest (+6 cm) Full-width fixed headrest for good neck support

Elegant finish

Backrest upholstered on both sides

4D armrests with soft-touch finish

Synchro ergonomic, with seat-depth adjustment

Ergonomic backrest tension adjustment via lateral hand lever

Shade card

Leather

Seat and backrest



YB Black

Fabric

Seat and backrest



Cat. A



Cat. B STEP STEP MELANGE CHILI



Cat. C SECRET

Nylon/Aluminium

Base



SV Black



SQ Chrome

Mechanism

Synchro



Ergonomic with seat-depth adjustment

PRICE P.120

Details and availability













Seven

Comfortable

Soft seat (foam thickness 50 mm)

Good neck support

Full-width fixed headrest for good neck support

Forward axis tilt

Tilting system: backrest and seat tilt together

Armrests

Fixed armrests with chrome finish

Shade card

Leather

Office chair



Black

Faux leather

Visitor chair



YA Black

Aluminium

Base



SQ Chrome

Mechanism

Forward axis tilt



PRICE P.120

Details and availability







24H Pro





Intensive use

Designed for 24/7 use

Hard-wearing fabric

Fire-resistant (EN1021-1/2)

Armrests

Fixed armrests with chrome finish and upholstered padding

Heavy-duty

Max. load 160 kg

Forward axis tilt

Tilting system: backrest and seat tilt together

Shade card

Fabric

Seat and backrest



UD Black

Mechanisms

Forward axis tilt



PRICE P 121

Details and availability

ALL ONLINE RESOURCES

Shade card

Polyurethane Seat and backrest

> PA Black









Polyurethane



Special polyurethane seats

High resistance to stains, chemicals and sparks for laboratories and workshops

Full range

Draughtsman chair with fixed footrest Office chair Stool

Anti-slip pads

Only available for the draughtsman chair and the stool

PRICE P121

Details and availability













Chairs & stools



Inventiv'

Page 242 >

.....



Isabel

Page 243 >

.....



Louis NEW

Page 244 >

.....



Meeting+

Page 246 >

••••••••••••



Anthra+

Page 247 >



Geo

Page 247 >

.....



Rosalie

Page 248 >

.....



Scott NEW

Page 250 >

.....







Emi
Page 254

.....

Romy
Page 256

.....



Page 258 >







Line

Page 260 >

.....



••••••••

Page 262 >

Sofia

Page 264 >

••••••••••



Evasion

Page 266 >

.....

Shade card

Fabric

Seat and backrest



Cat. A



Cat. B Step Step melange Chili



Cat. C Secret

Mesh

Backrest



UH Black



Metal









SG

Inventiv'



Multi-purpose

For workspaces, meeting rooms, and training rooms

Fabric or mesh backrest

Choose your preferred look and feel (mesh provides added breathability)

Soft lines

Slightly curved legs

Choice of finishes

Black or White mesh, 3 leg colours






Armrests with writing shelf

On right-hand side



Transport trolley

Holds up to 6 chairs (versions with 4 fixed legs, without writing shelve)







legs



shelf







PRICE P. 124

ONLINE

Details and availability

VIEW ALL RESOURCES

Isabel



Fabric or mesh backrest

Choose your preferred look and feel (mesh provides added breathability)

Firm, comfortable seat

Durable injection moulded foam, 50 mm thick

Refined finish

Fabric-covered backrest (both sides)

[O] 2 bases



5-point star base with castors, and tilting

mechanism

Cruciform base

Made in France



base





Shade card

Fabric

Seat and backrest



Cat. A Bondaï



Cat. B Step



Step melange

Secret

Leather

Seat and backrest



YΒ Black

Mesh

Backrest



IN Black

Metal

Legs



SB Aluminium grey





SG Black

SQ Chrome

PRICE P. 125

Details and availability





SIMPLE AND COMFORTABLE

Available in two versions (5-star base on castors, or cantilever base), there's a LOUIS chair for every work and meeting space. It's a solution that combines style and functionality.











Cantilever base





Multi-space

Work or meeting space

Optimised storage

Lightweight, the cantilever version is easy to transport and stack (max. 3 chairs)

Adjustable

Height adjustment range of +11 cm version with castors

[O] Two bases



Cantilever base

5-star base on castors

Shade card

Fabric

Seat



Cat. A Bondaï



Cat. BStep
Step melange



Cat. C Secret

Mesh

Backrest



TI Black

Nylon

Base



SV Black

Metal

Leg



SQ Chrome

PRICE P. 126

Details and availability



Shade card

Polypropylene

Seat



PT White



PY Graphite grey



PU Black



PZ Red



PC Fir green

Metal

Legs



SQ Chrome



SO White



X1 Graphite grey



SG Black



ZY Red



SW Fir green

Meeting+



Colourful

5 choices of seat colour, with matching legs or chrome legs

Lightweight

Easy to handle and stack (max. 15 chairs)

Fire-resistant

M2 shell (option)

Writing shelf

(option)

PRICE P. 126

Details and availability

VIEW ALL RESOURCES ONLINE











writing shelf







Anthra+



Versatile

Suits lots of styles

Choice of backrest

Fabric or mesh

Stackable

Max. 12 chairs

Options

With or without armrests With or without armrests with writing shelf





shelf

Without armrests With armrests Without writing



shelf





Geo



Folding

Versatile



Rotatable writing shelf

Available as an option

Choice of seat and backrest

Fabric or faux leather

Shade card

Fabric

Seat and backrest



Cat. A Bondaï



Cat. B

Mesh

Backrest



TI Black

Metal







Black

PRICE P. 127

Details and availability

VIEW ALL RESOURCES ONLINE



Shade card

Fabric

Seat and backrest / Legs





FA/SG Celestial black / Black

FG/SG Storm grey / Black

Faux leather

Seat and backrest / Legs



YA/SQ Black/ Chrome

PRICE P. 127

Details and availability









FUN & VERSATILE

For a versatile seating solution, look no further than the ROSALIE range. Artfully combining comfort and functionality, ROSALIE suits all kinds of setting: eating areas, training rooms, receptions and lounges, meeting rooms and break-out spaces.











4 metal leas

Cantilevei base

Strengths



Easy to move

Grab handles built into the seat shell

Campus version

All-in-one version with 360° pivoting writing shelf and built-in storage tray

Multi-purpose

For workspaces, meeting rooms, and training rooms

Generous, comfortable seat

Cushion pad (option)

[O] Zooms



Hand lever for adjusting the seat height

For versions with a 5-point star base with castors: + 13 cm



Writing shelf

Shade card

Fabric

Cushion pad



Cat. A BONDAÏ



Cat. B STEP STEP MELANGE



Cat. C SECRET



Cat. D **FENICE**

Polypropylene

Seat



PS Cream



PQ Grey



ΡJ Yellow



PR Black

Metal

Legs



SQ Chrome



SG

PRICE P. 128

Details and availability





COSY & ECONOMICAL

SCOTT's enveloping backrest hugs the user for greater comfort and breathes an air of elegance into workspaces.











With different base types (4-leg base made from polypropylene, solid wood or eco-friendly wood fibres, or 5-point star base) and 7 shell colours to choose from, including 3 made entirely from recycled materials, there's a SCOTT chair for every space and furnishing style.



□ □ Zooms



Wooden frame



Black polypropylene or wood fibre composite legs



5-point star base with castors





Multi-purpose

For workspaces, meeting rooms and eating areas

Customisable

Choice of polypropylene or fabric-covered shell

7 shell colours, with optional cushion pad

Choice of 50 fabrics

4 types of legs

Eco-friendly

The CHILI fabrics are made entirely from recycled polyester

3 shells made entirely from recycled materials

Shade card

Fabric

Seat*, backrest* and cushion pad



Cat. A Bondaï



Cat. B Step Step melange Chili



Cat. C Secret



Cat. D Fenice Cyber

* CAT. D Secret fabrics not available

Polypropylene Seat

Ocar



PB Snow



QW Taupe



PM Powder pink



PN Turquoise

Recycled polypropylene

Seat



OQ Black



OZ Light grey



O9 Brick

PRICE P. 129

Details and availability





EASY TO USE, EASY TO MOVE, EASY TO STORE

The EMI range was created with agile, dynamic workspaces in mind. Thanks to the clever design, a room can be rearranged in a matter of seconds. Both the fixed and the mobile versions are easy to move around thanks to their lightweight structure, and the tables and chairs can be quickly folded up and stored when they are no longer needed. To optimise storage space, up to 20 EMI chairs can be stacked together, either horizontally or vertically.



















seats with fixed legs

seats with castor-mounted legs





Multi-purpose

For workspaces, meeting rooms and training rooms

Several options

Fixed or folding seat With or without armrests With or without castors

Injection moulded foam

Instant comfort

seat

Shade card

Fabric

Seat



Cat. A BONDAÏ



Cat. B STEP STEP MELANGE



Cat. C SECRET

Polypropylene

Seat and backrest



PU Black

Mesh

Backrest



UH Black

Metal

Leg



SQ Chrome



Stacks vertically & nestles horizontally





PRICE P. 130

Details and availability

VIEW ALL RESOURCES ONLINE





The EMI range also includes tables, p. 202



MODERN AND ECO-FRIENDLY

The ROMY chairs are available in several colours and feature an innovative modular locking design that allows for tool-free assembly. Because there are no screws, the chairs are easy to dismantle and recycle too. Optional castors, armrests and writing shelves make for lots of customisation possibilities, and the seat and backrest have been designed to provide instant comfort.



















Polypropylene seat

Fabric seat

Polypropylene seat

Fabric seat

Strengths



Instant comfort

Generous seat and enveloping back

Practical

Durable and easy to clean Stackable (up to 15 chairs per trolley)

Removable writing shelf

No tools required

[O] Options



Linking pieces

For chairs without armrests



Linking pieces

For chairs with armrests

Shade card

Fabric

Cushion pad



Cat. A Bondaï



Cat. B Step Step mélange



Cat. C

Polypropylene

Backrest, seat, armrests





PX







PU



Yellow



PZ Red

Metal





SB Grey







SG Black

SX Yellow



ΖY

*The seat, backrest and armrests are always in a matching colour. A different colour can be chosen for the legs.

PRICE P. 132

Details and availability





CONTEMPORARY DESIGN

The GELATI seating range has a contemporary look that fits seamlessly into any environment. The lightweight chairs are resistant to UV rays, so can be used both in indoor and outdoor settings. Choose between 4-leg chairs or high stools, for eating areas or project spaces and other workspaces.























Multi-purpose

The stools are perfect for high tables in project spaces and eating areas

Indoor and outdoor

Resistant to UV rays and corrosion (white/black legs only)

Customisable

or white

Easy-clean

Polypropylene shell



3 choices of leg colour: chrome, black



Stackable

For convenient handling and storage

Shade card

Polypropylene Seat



PT White



QA Grey



PU Black



PV Sky blue



QH Forest green



XK Red

Metal

Legs



SQ Chrome






SG Black

PRICE P. 133

Details and availability





MODERN BISTROT CHIC

LINE is an updated take on 1920s bistrot seating. One-piece polypropylene shells replace the traditional wooden structure to create a modern, weather-resistant chair. The comfortable, practical chairs can be used both indoors and outdoors, lending vintage charm to any break-out or eating areas.











Chairs





Monochrome

Matching seat shell and legs

Practical and easy to clean

The armrest version can be hung on tables for easy cleaning of floors

Indoor and outdoor

Resistant to UV rays



Lightweight

Easy to handle and stack (max. 10 chairs)

Shade card

Polypropylene

Seat, backrest and legs



PT White



PO Garnet red



PP Dark green



PU Black



PI Warm grey

PRICE P. 133

Details and availability





RETRO STYLING

Created by our Design Studio, GABY is ideal for furnishing your catering areas. The bistro-inspired design creates a distinctive, welcoming look. Made up of tables, chairs and stools in a range of finishes, GABY creates a convivial, authentic atmosphere.













Bistro look

Perfect for furnishing your catering areas

Full range

Matching chairs, stools and tables

Choice of styles

Black stained beech or oak plywood

$[\bigcirc]$ Zooms



Unique, rounded design

Curved lines that combine comfort and style



Spacious and comfortable

Seat width W. 44 cm



Stylish backrest

Elegant and supportive

Shade card

Plywood

Seat and backrest



VA Oak



VO Black stained beech

Metal

Legs



ZP Black



Details and availability







CHAIRS WITH RETRO CHARM

SOFIA subtly combines the retro charm of the 1950s with contemporary Scandi-inspired styling. It's a versatile and practical seating solution that's suitable for any type of space. The range offers both polypropylene and upholstered versions and includes a stool designed for 90 cm high tables.











A complete range

Chairs and stools in polypropylene or upholstered versions Stools, H. 67.3 cm: designed for ARIAL high tables, H. 90 cm

Multi-purpose

A versatile range that adapts to any space

Smart & stylish

rounded lines for prolonged usage

A seat and backrest with soft,

[O] Zooms



Soft, rounded lines

Thin tubular structure for a sleek look



Comfortable

Available as a fully upholstered seat

Shade card

Fabric Cat. B Seat and backrest



A2 Beige

A5 Mustard yellow



E4 Aqua

B5





A6



Black

A9 English

Polypropylene

Seat





QN Ochre

PU Black



QO Marsala red



QS Sage green

Metal

Legs



Black

PRICE P. 135

Details and availability





NATURAL STYLE

The EVASION range subtly combines metal and natural beech for a light, contemporary look. The matching chairs and tables allow for a fully coordinated solution. Available in several shapes and sizes, EVASION fits in just as easily in eating areas as it does in meeting rooms.











Multi-purpose

A versatile range that suits any setting

Practical

Galvanised steel non-marking footrest

[O] Zooms

Hard-wearing and easy to

Laminated beech plywood seat with oil-treated edge banding



Ergonomic

Grab handle built into the backrest



Decorative metal insert on the legs

Black or white to match the seat, for a contemporary look



Natural style

Solid beech legs

Shade card

Beech

Seat & leg decoration Textured finish



VKZOMS White Solid beech



VMZPMS Black Solid beech

Beech

Seat & leg decoration Smooth finish



VKSOMS White Solid beech



VMSGMS Black Solid beech

PRICE P. 134

Details and availability

VIEW ALL RESOURCES ONLINE





The EVASION range also includes standard tables, p. 216 and low tables, p. 47



Accessories & electrical solutions



Accessories & electrical solutions



Lighting NEW

Page 272 >



Decorative plants

.....

Page 274 >



Recycling bins

Page 278 >

••••••



Coat stands

NEW

Page 280 >



Mobile clothes rail NEW

Page 281 >

.....



Meeting accessories

Page 281 >

•••••



Office accessories

.....

Page 282 >



Multimedia stands

.....

Page 283 >



Flatscreen monitor arms

Page 284 >

.....



Power & cable management

Page 286 >

••••••

Desk lamps



AVA - 150 lumens

Suitable for indoor and outdoor use (IP44 rating)

Rechargeable wireless model (USB cable supplied)

H. 31 cm



CHAMPI - 459 lumens

Dimmable
Touch-activated

H. 26 cm



AURA - 997 lumens

3 brightness settings 1 hinge point Built-in 5V USB-A port H. 18-53 cm



OL07 - 510 lumens

3 brightness settings 3 colour temperatures Flexible arm

H. 48 cm



OL02 – 650 lumens

5 brightness settings 3 colour temperatures USB port + induction charger H. 38 cm



Floor lamps





Two versions: 3000K or 4000K Direct/indirect lighting Built-in occupancy sensor and brightness sensor H. 198 cm

Linen or wood-effect lampshade

Wooden legs H. 155 cm



AURA - 5539 lumens

Dimmable Steel/wood finish H. 180 cm







Wood







Chintz lampshade Built-in shelf (painted metal) H. 147 cm







Details and availability **VIEW ALL RESOURCES** ONLINE

PRICE P. 138





A TOUCH OF GREENERY FOR WORKSPACES

Adding decorative plants to a workspace helps create a pleasant, soothing environment and boost employee well-being and productivity. The desk plants and floor plants add a welcome touch of greenery to offices and meeting rooms, and the planter versions are a great way of dividing up larger spaces.

Small potted plants



Hosta H. 22 cm, dia. 13 cm Black ceramic pot



Agave H. 22 cm, dia. 13 cm White ceramic pot



Succulent
H. 30 cm, dia. 15 cm
Grooved ceramic pot





Planters



Break up large spaces

Different heights available

Finishing touches

Quartz or limestone decorative gravel

Lightweight & high-quality

Lightweight planters made from fibrestone or plastic





Wild grasses

H. 180 / W. 90 cm Graphite grey plastic planter, H. 77 cm Free-standing model



Ferns/alocasias

H. 135 / W. 90 cm Graphite grey plastic planter, H. 77 cm Free-standing model



Wild grasses

H. 70 / W. 80 cm White fibrestone planter, H. 20 cm Cupboard-top model







Mixed arrangement

H. 70 / W. 80 cm White fibrestone planter, H. 20 cm Cupboard-top model



Details and availability



Large potted plants



Sold as a set

Pot, plant and gravel included

Natural wood

Artificial foliage

Unique pairings

Pot and plants





Wild grasses

H. 160 cm

Round polyethylene pot, dia. 35 cm, with black lacquered finish



Bamboo

H. 175 cm

Square polyethylene pot, 40 x 40 cm, with matte black finish







Alocasia H. 95 cm

Braided rope pot



Ficus lyrata H. 120 cm Braided rope pot



Dracaena fragrans H. 130 cm

Woven bamboo pot



Eucalyptus H. 150 cm Black recycled plastic pot







Recycling bins











Volume 60L

Removable plastic bin (included)

Colour-coding and pictograms

For quick and easy sorting of waste

Mobile

Easy to move around

Strong

Sheet steel thk. 10 mm





Linking pieces

Lid

Recommended for the food waste bin



Rear access door

PRICE P. 142

Details and availability



Coat stands









Wotan

8 coat pegs

4 bag hooks

4 umbrella rings

H. 178 cm, base dia. 34 cm

Noa

4 coat pegs Wooden pegs

H. 179.5 cm, base dia. 36.5 cm Drip tray

Aura

6 coat pegs

Space for 6 umbrellas

H. 178 cm, base dia. 34 cm

Bora

6 coat pegs

Space for 6 umbrellas

Drip tray

H. 178 cm, base dia. 34 cm

Shade card

Wotan



Black

Noa



Black



White/Beech



Black



White/Bamboo Black/Bamboo

PRICE P. 143

Details and availability



Mobile clothes rail



Lower shelf for accessories Rail capacity: 40 coats





Whiteboards (9)



Can be affixed to a support horizontally or vertically (includes mounting kit)



Aluminium frame

Lacquered (90 x 120 cm) Enamelled (60 x 90 cm, 90 x 120 cm, 120 x 180 cm) Magnetic dry-wipe surface



Without frame

Lacquered (75 x 115 cm) Magnetic dry-wipe surface



Mobile easel

H. 186 cm Magnetic lacquered steel back panel

> PRICE P. 144 Details and availability **VIEW ALL RESOURCES** ONLINE



Noticeboard



Can be affixed to a support horizontally or vertically (includes mounting kit)



Noticeboard

Natural cork, 12 mm thick 60 x 90 cm or 90 x 120 cm



Details and availability

VIEW ALL RESOURCES ONLINE



Office accessories (56)





Under-desk drawer

Attaches to the underside of a worktop



Footrest

4 height settings and 4 tilt angles



Metal waste bin

Volume 20L

PRICE P. 145

Details and availability



Keyboard tray

Keyboard CPU holders





ABS

Attaches to the underside of a worktop Includes built-in pen tray
Height-adjustable from 2 to 5 cm



Steel supporting arm

Choice of finish: Aluminium grey, White or Black

Recommended for AXEL 2 and LUTZ 2 desks



Metal supporting arm

Aluminium grey finish

Computer workstations



Multi-purpose mobile table

White melamine table top (25 mm thick) Metal structure in Aluminium grey finish



Computer workstation

Melamine worktop in Beech finish (19 mm thick) Metal structure in Light grey finish Mounted on 4 castors (2 with brakes)



Details and availability





Flatscreen monitor arms





4-point articulated arm on mast 1-screen and 2-screen version Screen size: 10 to 32 inches Max. load: 8 kg (per arm/screen)

Worktop-mounted: Clamp mount or grommet mount

(requires drilled hole in worktop)



Standard

3-point articulated arm with gas-spring mechanism

1-screen and 2-screen versions Screen size: 17 to 32 inches

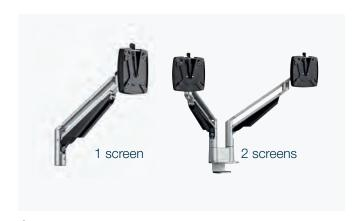
Max. load: 9 kg (per arm/screen) Worktop-mounted: Clamp mount or grommet mount (requires drilled hole in worktop)

TARIF P. 147

Détails et disponibilités

TOUTES LES RESSOURCES EN LIGNE





Technical

One-part or two-part articulated aluminium arm with gas-spring mechanism

(range: 28.3 or 43.3 cm) Built-in cable management

360° rotation

Screen size: max. 27 inches Max. load: 7 kg (per arm/screen)

Clamp mount (clamp depth 25 mm)



All our flatscreen monitor arms comply with the VESA 75 or 100 mm standards

Suitable for use with SOLANGE desktop screens (p. 122)



WHAT MAKES A GOOD POWER MANAGEMENT SOLUTION?

Power management is a key consideration when it comes to creating a pleasant, practical workspace for employees. The best solutions are those that are easily accessible, yet discreet and compact at the same time. Users need to be able to plug in their smartphone, tablet, laptop and more. We have a range of solutions to meet different requirements.

Economical solutions

Choose a plain cable port to keep cables tidy, or a trailing socket to place in a cable trough.

Cable trough outlets can be accessed via a top-access module, scalloped worktop edge, or sliding worktop.



Plain cable ports



Trailing socket outletsWith high-power PC socket

With high-power PC socket, and choice of hardware ports: USB-A or USB-C, RJ45 or HDMI




Power cables

2 or 3 metres

For hot-desking scenarios and flexi-spaces

Quick, direct access to power sockets and hardware ports.







Socket ports

With or without a sliding cover
Different connections depending on model: high-power PC socket,
USB-A or USB-C, RJ45 or HDMI

Table-top power solutions

Worktop-mounted socket outlet, or table-top socket cube

For private desks and premium workspaces

Top-access modules for discreet and convenient power management: the socket feeds are concealed for a stylish finish, but still directly accessible.







Soft-closing top-access modules

One-way and dual-hinged models available

With or without a socket feed

Choice of hardware ports: USB-A or USB-C, RJ45 or HDMI

PRICE P. 148
Details and availability





Cable management

ARMAND cupboards, p.142 -

SOLANGE desktop screens, p. 232 -

MARGOT lounge seats, p. 34

KEEPING CABLES TIDY

Having a well-organised workspace boosts employees' concentration and well-being, so keeping cables tidy is a must! We have solutions for all kinds of desk set-up, including single- and twin-compartment cable troughs and vertical channels and housings.


Organise cables underneath desks

Our cable troughs and routing brackets can be installed under individual and shared desks.



Metal cable troughs

Single- or twin-compartment



Wireframe cable trough



Cable routing brackets

Set of 2

Conceal vertically routed cables

Our vertical cable management range includes a magnetic housing that fits onto a desk leg, plus two types of flexible channel.



Metal cable housing Magnetic; fits onto a desk leg



Extendable vertical cable channel

Compatible with fixed and heightadjustable desks



Zipped cable sheath 2 lengths available 75 or 150 cm

Add a modesty panel

Optional modesty panels can be added to desks to provide extra privacy for the user. Available in metal, fabric or melamine, the panels attach to the underside of the desk using inserts or wood screws.



Metal modesty panels



Fabric modesty panels Metal plate for additional rigidity




Melamine modesty panels 19 mm thick


PRICE P. 150 Details and availability **VIEW ALL RESOURCES**

ONLINE





Shade card



Melamine wood finishes



N8*



RZ



R1 Natural oak




R5 Light beech



R3 Brunswick oak



N6 Dark walnut



RK Black wood

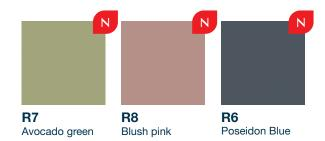
*N8 Maritime pine: Plywood edge banding




Melamine plain colours



MG N5 Snow white Linen





R9 Black

Laminate



Altuglas[©]



OA Satin white

Smooth metal



Textured metal



^{*}SB: exclusive to Storage units
**Z4: exclusive to Desks AXEL 2 & LUTZ 2

Bondaï (Cat. A)



KD Cloud grey



KA Storm grey



KE Black

Chili (Cat. B)



BC Mottled light grey



BF Mottled frosty blue



BG Mottled celadon



BH Mottled midnight blue



BK Mottled olive green Mottled salmon



BL



BM Mottled beige



BO Mottled turmeric



BN Mottled cocoa

Step/Step Mélange (Cat. B)



E5 Light grey



A6 Black



E4 Aqua



A4 Petroleum blue



A3 Navy blue



A1 Bamboo



A9 English green



A2 Beige



Mustard yellow




E6 Brick red



Mottled light grey



Mottled graphite grey



E7 Mottled aqua



B4 Mottled denim blue



B6 Mottled navy blue



B2 Mottled bamboo



E9 Mottled mustard yellow



B7 Mottled dark brown

Secret (Cat. C)



CA Pearl grey



CB Black



CC Charcoal blue



CE Olive green



CF Dark sage green



CG Clay



CH Taupe

Fenice (Cat. D)



Mottled light grey



DB Mottled graphite grey



Mottled light blue



DC Mottled dark blue



DF Mottled celadon



Mottled olive green



DG Mottled dark green



DH Powder pink



DΖ Dark sienna



DD Mottled cocoa



Mottled turmeric



DJ Mottled rust red

Cyber (Cat. D)



T8 Light grey



T9 Dark grey



T5 Blue grey



TZ Almond green



TU Fern green



ΥB Black



TL Golden beige



T6 Mottled salmon



T7 Rust red







SEE DETAILS ON AVAILABLE **FINISHES FOR EACH RANGE** PRICE LIST P. 152

Technical specifications

Melamine		Laminate					
Laminate	Thick	k 19 mm	Thick 25 mm	Thick 30 mm	Thick 23,6 mm		
	Worktops	Doors / Shells / Cladding	Worktops	Worktops	Worktops		
Double-sided anti-reflective coating	✓	✓	✓	✓	✓		
Finishes Finitions	MG - R1	All	All	MG - R1 - N6 - R3 - RK	HZ - VW		
Shock-resistant, with rounded edges (1)	✓	✓	✓	✓	✓		
Antibacterial	✓	√	✓	✓	✓ Sanitized® treated		
Density ⁽²⁾	620 > 690 kg/m³		600 > 670 kg/m ³	640 kg/m³	650 kg/m³		
PEFC (sourced from sustainably managed forests)	✓	✓	✓	✓	✓		
E05 certified (compliant with standard NF EN 717-2)	✓	✓	✓	✓	✓		
Fire rating (compliant with standard EN 13501-1)	Rating M3 (EUROCLASS D-S2, d0) for all finishes.						
Average % from recycled materials (pre- and post-consumer)	68% on average. 90% for Shades R3, R6, R7, R8, N8, Cradle to Cradle Certified.						
% that can be recycled	100% 100%						
Cleaning	Wipe with a damp cloth and soapy water. Do not use abrasive products or detergents.						

⁽¹⁾ Edge banding in matching finish to worktops, except for N8 worktops (specific plywood edging) and laminated worktops from the Evasion range. ABS edge banding thk 2 mm (predominantly) or 1 mm straight edges

⁽²⁾ Density: Tolerance +/- 10%

Technical specifications

Fabric	Composition	Weight	Abrasion resistance	Light fastness	Fastness to rubbing	Flammability	Environment	
Bondaï Cat. A	100% polyester	350 g/ml (lm) 250 g/m² ±5%	150 000 EN ISO 12947-2	6 EN ISO 105-B02	4-5 EN ISO 105 x 12 Wet/Dry	EN 1021 - 1&2 BS 7176 BS 5852 Crib5	STANDARD 100 by OEKO-TEX®	
Chili Cat. B	100% flame-retardant postconsumer recycled polyester (FR inside fibres)	470 g/ml (lm) (15.16 oz / lin yd)	60 000 EN ISO 12947-2	5-8 EN ISO 105-B02	4-5 EN ISO 105 x 12 Wet/Dry	EN 1021 - 1&2 NFP 92-503/504/505 M1 NF D 60-013 AM18 BS 7176 BS 5852 Crib 5 DIN 4102 B1 EN 13501	STANDARD 100 by OEKO-TEX® 100% recycled fabric Low emission of VOC	
Step Step Melange Cat. B	100% trevira® CS	470 g/m² (15.16 oz / lin yd)	100 000 EN ISO 12947-2	5-7 EN ISO 105-B02	4-5 EN ISO 105 x 12 Wet/Dry	EN 1021 - 1&2 NFP 92-503/504/505 M1 NF D 60-013 AM18 BS 7176 BS 5852 Crib 5 DIN 4102 B1 EN 13501	STANDARD 100 by OEKO-TEX® EU Ecolabel Non-metallic dyestuffs Low emission of VOC	
Secret Cat. C	76% PVC - 22% PES - 2% PU Antibacterial protection	540 g/ml (lm) ±10 g/m²	60 000 EN ISO 5470-2	6-7 EN ISO 105-B02	5-5 EN ISO 105 x 12 Wet/Dry	EN 1021 - 1&2 BS 5852 1&2 UNI 9175 class 1IM TB 117:2013	Phthalate-free	
Fenice Cat. D	75% wool 25% PA	335 g/m² ±7% 500 g/ml (lm) ±7%	100 000 ±20% EN ISO 5470-2	6 ±1% EN ISO 105-B02	4-5 EN ISO 105 x 12 Wet/Dry	EN 1021 - 1&2 BS 5852 Crib 5 CLASS 1 IM CALIFORNIA TB 117	Recylable fabric	
Cyber Cat. D	100% post-consumer recycled polyester	570 g/ml (lm) (18.39 oz / lin yd)	120 000 EN ISO 12947-2	7-8 EN ISO 105-B02	4-5 EN ISO 105 x 12 Wet/Dry	EN 1021 - 1&2 BS 5852 Crib 5 CALIFORNIA TB 117	STANDARD 100 by OEKO-TEX® 100% recycled fabric Low emission of VOC	

Index

4	4 LINE	96	L	LEO		136
				LÉON		230
Α	Accessories for rails	127 - 138		LINE		260
	ALMA			Lockers		
				LOUIS		244
	ANOUK			Low Tables		46
	ANTHRA+	247		LUCIE		218
	ARIAL mobile desks	86		LUTZ 2		110
	ARIAL meeting table	164				
	ARIV	152				
	ARMAND		M	MANHATTAN		236
	ATTITUD			MARGOT		34
				MARTIN		192
Α	AXEL 2	114		Meeting accessories		281
						246
В	Bench seats	22 - 34				
	Bench units	62 - 63		Melamine pedestals (eco)		135
	Benches	159 - 210		Melamine pedestals	130 -	- 133
	BIP			MELINA		130
	DIF	42		Metal pedestals		130
						226
С	Cable management	288				
	Cable ports	286		Mobile desks		86
	Cable troughs	289		Modesty panels		289
	CAMILLE lockers			MODULO		178
	Chairs - 24H Pro					_
			N.I	NAVEDT.		150
	Chairs - Draughtsman		N			150
	Chairs - Polyurethane			NOMAD		186
	CHATBOX	198				
	Coat stands - Coat pegs	280	0	Office accessories		282
		40		Open storage box		135
	Computer workstations					
				OPUS		233
	CONECT			OSCAR 2		228
	CPU holders					
	Decorative plants	274	Р	PING		196
	Desk lamps	272	•	Power management solutions		288
	Desktop screens	120 - 122		Fower management solutions		200
_	Easel	281	R	Reception counters	50	- 56
_				Recycling bins		278
	ELIOTT			RIO		68
	ELISA	214		ROBIN meeting tables		170
	ELOISE	210		_		
	EMI chairs	254				100
	EMI table	202		ROBIN executive desks		76
	EVASION bench units			ROMY		256
				ROSALIE chairs		248
	EVASION chairs			ROSALIE bench units		63
	EVASION tables	216		NOSALIE Delicii units		03
F	Filing Cabinets	155	S	SCOTT		250
	Flatscreen monitor arms	284		Sels-assembly cupboards		154
	Floor lamps	273		SEVEN		238
	Footrest					156
	FORSTYL			Sit-stand desks		
	Free-standing screens	120 - 122		Sofas	22 - 28 - 34 - 40	ı - 41
				SOFIA		264
G	GABIN	232		SOLANGE		122
	GABY chairs					
	GABY tables			SOSI bench units		63
G G				Stools	248 - 258 - 262 - 264 -	- 266
	GALWAY			SUZY		48
	GELATI	258				
	GEO	247	Т	Tables - Easy-access tables		206
	GRETA	50				
G I IE IN	GUEST					203
	GUSTAVE			Tables - Multi-purpose tables		204
	GOOTAVE	130		Tables outdoor		218
				Tambour door cupboards		- 152
	IDOL	106		•		
	INVENTIV	242		Top access modules		287
	ISABEL	243		Towers		
				TWINS		120
	JAMES	140				
U	O/ NYILO	140	W	Waste bins		282
	KARA		VV			
K	KARA			Whiteboards		. 281
	KARL desk	80				
	KARL meeting desk	172	Z	ZELIE		22
	Keyboard tray			Zipped cable sheath		289
				• •		

